State of California Office of Administrative Law

In re:

California Architects Board

Regulatory Action:

Title 16, California Code of Regulations

Amend section:

109

NOTICE OF APPROVAL OF REGULATORY ACTION

Government Code Section 11349.3

OAL Matter Number: 2024-0906-01

OAL Matter Type: Regular (S)

In this regular rulemaking, the California Architects Board is amending regulations pertaining to requirements for licensure, including filing applications for eligibility and licensure.

OAL approves this regulatory action pursuant to section 11349.3 of the Government Code. This regulatory action becomes effective on 1/1/2025.

Date:

October 17, 2024

Steven J. Escobar Senior Attorney

Original: Laura Zuniga, Executive Officer

Copy:

Timothy Rodda

For:

Kenneth J. Pogue

Director

STATE OF CALIFORNIA-OFFICE OF ADMINISTRATIVE LAW NOTICE PUBLICATION/REGULATIONS S

For use by Secretary of State only

ENDORSED - FILED

in the office of the Secretary of State of the State of California

OCT 17 2024

STD. 400 (REV. 10/2019) EMERGENCY NUMBER **OAL FILE** NOTICE FILE NUMBER 2024 - 0 9 6 6 -NUMBERS Z-2023-1222-01 For use by Office of Administrative Law (OAL) only OFFICE OF ADMIN. LAW 2024 SEP 6 PH2:58

NOTICE REGULATIONS AGENCY WITH RULEMAKING AUTHORITY AGENCY FILE NUMBER (If any) California Architects Board A. PUBLICATION OF NOTICE (Complete for publication in Notice Register) 1. SUBJECT OF NOTICE TITLE(S) FIRST SECTION AFFECTED 2. REQUESTED PUBLICATION DATE 3. NOTICE TYPE 4. AGENCY CONTACT PERSON TELEPHONE NUMBER FAX NUMBER (Optional) Notice re Proposed Other Regulatory Action ACTION ON PROPOSED NOTICE NOTICE REGISTER NUMBER PUBLICATION DATE OAL USE Approved as Approved as Modified Disapproved/ B. SUBMISSION OF REGULATIONS (Complete when submitting regulations) 1a. SUBJECT OF REGULATION(S) 1b. ALL PREVIOUS RELATED OAL REGULATORY ACTION NUMBER(S) Filing of Applications 2. SPECIFY CALIFORNIA CODE OF REGULATIONS TITLE(S) AND SECTION(S) (Including title 26, if toxics related) ADOPT SECTION(S) AFFECTED (List all section number(s) AMEND individually. Attach additional sheet if needed.) 109 TITLE(S) REPEAL 16 TYPE OF FILING Regular Rulemaking (Gov. Certificate of Compliance: The agency officer named Kegulai Na... Code §11346) **Emergency Readopt** Changes Without below certifies that this agency complied with the (Gov. Code, §11346.1(h)) Regulatory Effect (Cal. provisions of Gov. Code §§11346.2-11347.3 either Code Regs., title 1, §100) Resubmittal of disapproved before the emergency regulation was adopted or or withdrawn nonemergency within the time period required by statute. filing (Gov. Code §§11349.3, File & Print Print Only 11349.4) Resubmittal of disapproved or withdrawn Emergency (Gov. Code, Other (Specify) §11346.1(b)) emergency filing (Gov. Code, §11346.1) 4. ALL BEGINNING AND ENDING DATES OF AVAILABILITY OF MODIFIED REGULATIONS AND/OR MATERIAL ADDED TO THE RULEMAKING FILE (Cal. Code Regs. title 1, §44 and Gov. Code §11347.1) June 11 - 26, 2024 5. EFFECTIVE DATE OF CHANGES (Gov. Code, §§ 11343.4, 11346.1(d); Cal. Code Regs., title 1, §100) Effective January 1, April 1, July 1, or Effective on filing with §100 Changes Without Effective other October 1 (Gov. Code §11343.4(a)) Secretary of State Regulatory Effect (Specify) CHECK IF THESE REGULATIONS REQUIRE NOTICE TO, OR REVIEW, CONSULTATION, APPROVAL OR CONCURRENCE BY, ANOTHER AGENCY OR ENTITY Department of Finance (Form STD, 399) (SAM §6660) Fair Political Practices Commission State Fire Marshal x Other (Specify) Kimberly Kirchmeyer, Director, Department of Consumer Affairs

> TELEPHONE NUMBER FAX NUMBER (Optional)

> > 8/27/2024

Timothy Rodda (279) 895-1246 8. I certify that the attached copy of the regulation(s) is a true and correct copy

of the regulation(s) identified on this form, that the information specified on this form is true and correct, and that I am the head of the agency taking this action,

or a designee of the head of the agency, and am authorized to make this certification.

SIGNATURE OF AGENCY HEAD OR DESIGNEE DATE

TYPED NAME AND TITLE OF SIGNATORY

CONTACT PERSON

Lama Junga

Laura Zuniga, Executive Officer

For use by Office of Administrative Law (OAL) only

timothy.rodda@dca.ca.gov

E-MAIL ADDRESS (Optional)

ENDORSED APPROVED

OCT 17 2024

Office of Administrative Law

DEPARTMENT OF CONSUMER AFFAIRS TITLE 16. PROFESSIONAL AND VOCATIONAL REGULATIONS DIVISION 2. CALIFORNIA ARCHITECTS BOARD

Filing of Applications

Order of Adoption

Amend Section 109 of Article 2 of Division 2 of Title 16 of the California Code of Regulations as follows:

§ 109. Requirements for Licensure and Filing of Applications.

(a) Definitions:

- (1) A "new candidate" shall mean a candidate who is submitting his or her their first application to the Board for eligibility evaluation for the Architect Registration Examination (ARE) or one who had previously submitted an application but had been determined by the Board to be ineligible.
- (2) An "inactive candidate" shall mean a candidate who:
 - (A) has not taken an examination as a candidate of the Board for five or more years, or
 - (B) has been determined by the Board to be eligible but who has not taken any examination since the Board's determination and five or more years have passed.
- (3) "Active in the examination process" shall mean that there has not been a period of five or more years since
 - (A) the candidate last took an examination as a candidate of the Board, or
 - (B) the candidate has been determined by the Board to be eligible.
- (4) A "re-examinee" shall mean a candidate who has previously been determined by the Board to be eligible for the ARE and who is active in the examination process as a candidate of the Board.

(b) Examination Application Process:

(1) Effective July 1, 2008, a A new or inactive candidate applying to the Board for eligibility for the ARE shall, prior to eligibility, for the examination enroll in the Intern Development Program (IDP) by establishing a National Council of Architectural Registration Boards (NCARB) Record with the National Council of Architectural Registration Boards (NCARB). Candidates shall pay all required

fees and comply with all NCARB procedures required to establish a NCARB Record.

The requirement to establish an NCARB Council Record does not apply to a candidate who was determined by the Board to be eligible on or before June 30, 2008 and who is active in the examination process.

(2) A new or inactive candidate applying to the Board for eligibility evaluation for the ARE shall, prior to licensure, complete the IDP of the NCARB-administered Architectural Experience Program (AXP), as defined in the most recent edition of NCARB's Intern Development Program Guidelines (currently the July 2015 edition), or the Internship in Architecture Program (IAP) of Canada (currently the January 2012 edition). Both documents referred to in the preceding sentence are hereby incorporated by reference.

The IDP/IAP requirement does not apply to a candidate who (A) was determined by the Board to be eligible on or before December 31, 2004, and who is active in the examination process; or (B) has completed all of the necessary education equivalents prior to January 1, 2005, who has submitted a completed application for eligibility evaluation to the Board that is postmarked on or before December 31, 2004, and who has been determined by the Board to be eligible.

- (3) A new or inactive candidate shall submit:
 - (A) the non-refundable fee specified in subsection (a) or (b) of Section 144, as applicable unless waived per paragraph (6),
 - (B) an Aapplication for Eeligibility Eevaluation, 19C-1 (rev. 3/2015), as provided by the Board and certified under penalty of perjury, which shall be accepted on a continuous basis and contain:
 - (i) the candidate's NCARB record number.
 - (ii) the legal name of the candidate and any other known names,
 - (iii) the candidate's address and email address,
 - (iv) the candidate's home and work telephone numbers, and
 - (v) the candidate's date of birth and social security number or individual taxpayer identification number. and accompanied by such
 - (C) supporting documents required herein. Such supporting documents which shall may include, if applicable:
 - (i) proof of completion of the AXP, which shall include the candidate's current and valid IDP file NCARB Record transmitted by from NCARB, or current and valid verification of completion of the requirements of Canada's IAP,

- (ii) certified original transcripts sent directly to the Board by the college or university, or included as part of an NCARB Record,
- (iii) Employment Verification Form(s), 19C-12 (9-NEW 6/20062024), which is hereby incorporated by reference, and,
- (iv) if appropriate, proper foreign education evaluations and self-employment documentation.
- (4) A candidate who has served as an active-duty member of the Armed Forces of the United States, was honorably discharged, and who provides a copy of their DD-214 (Certificate of Release or Discharge from Active Duty), shall have the review of their application expedited pursuant to Section 115.4 of the Code.
- (5) A candidate shall receive expedited review of their application for a candidate qualifying pursuant to Section 115.4, subdivision (b) of the Code, if the candidate is an active-duty member of a regular component of the United States Armed Forces enrolled in the United States Department of Defense's SkillBridge program as authorized under Section 1143(e) of Title 10 of the United States Code, and who provides the following documentation with the application: written authorization documenting the candidate's current enrollment in the SkillBridge program including an official approval document or letter from their respective United States Armed Forces Service branch (Army, Navy, Air Force, Marine Corps, Space Force or Coast Guard) signed by the candidate's first field grade commanding officer that specifies the candidate's name, the approved SkillBridge opportunity, and the specified duration of participation (i.e., start and end dates).
- (6) Candidates who meet the requirements of Section 115.5 of the Code shall have the review of their application expedited and applicable fee waived if they submit the following satisfactory evidence with their application:
 - (A) Certificate of marriage or certified declaration/registration of domestic partnership filed with the California Secretary of State or other documentary evidence of legal union with an active-duty member of the Armed Forces,
 - (B) A copy of the military orders establishing their spouse's or partner's duty station in California and,
 - (C) Written verification from the candidate's issuing agency/licensing jurisdiction that the candidate's license in another state, district or territory of the United States is current in that jurisdiction. The verification shall include all of the following: (1) the full legal name of the candidate and any other name(s) the candidate has used or has been known by, (2) the license type and number issued to the candidate by the original licensing agency/entity, (3) the name and location of the licensing agency/entity, and, (4) the issuance and expiration dates of the license.

- (7) A candidate who was admitted to the United States as a refugee pursuant to Section 1157 of Title 8 of the United States Code, or was granted asylum by the Secretary of Homeland Security or the United States Attorney General pursuant to Section 1158 of Title 8 of the United States Code, or has a special immigrant visa and was granted a status pursuant to Section 1244 of Public Law 110-181, Public Law 109-163, or Section 602(b) of Title VI of Division F of Public Law 111-8, relating to Iraqi and Afghan translators/interpreters or those who worked for or on behalf of the United States government, and provides evidence of that status shall have the review of their application expedited pursuant to Section 135.4 of the Code. For the purposes of this paragraph, "evidence" shall include the following:
 - (A) Form I-94, arrival/departure record, with an admission class code such as "re" (refugee) or "ay" (asylee) or other information designating the person as a refugee or asylee.
 - (B) Special Immigrant Visa that includes the "si" or "sq".
 - (C) Permanent resident card (Form I-551), commonly known as a "green card", with a category designation indicating that the person was admitted as a refugee or asylee.
 - (D) An order from a court of competent jurisdiction or other documentary evidence that provides reasonable assurances to the Board that the candidate qualifies for expedited licensure per Business and Professions Code section 135.4.
 - Applications for Eligibility Evaluation shall be accepted on a continuous basis throughout the year. For a candidate applying for eligibility for the ARE, the eligibility review fee specified in Section 144(a) shall be required.
- (48) A new or inactive candidate receiving notification that he or she is they are ineligible for examination for failure to meet the requirements in Section 116 shall submit supporting documentation as identified in subsection (b)(3) to meet eligibility requirements. based on insufficient education and/or employment verification as evaluated by the Board and/or failure to enroll in IDP by establishing an NCARB Council Record shall submit such additional education and/or employment verification and/or verification of enrollment in IDP.
- (59) Upon the Board's determination of a candidate's eligibility for the ARE based upon the Board's education requirements and evidence of the candidate's enrollment in IDP requirements set forth in Section 116, the Board shall transmit the candidate's eligibility information to NCARB or its authorized representative for entry into the candidate to test through NCARB's database. For a candidate whose application is submitted on or after July 1, 1999 and who has been


- determined to be eligible, such e<u>E</u>ligibility shall be retained while the candidate is active in the examination process.
- (610) As a candidate acquires additional work experience, it is the candidate's responsibility to ensure that the employer(s) complete Employment Verification Forms covering the work experience gained with that employer and that the forms are submitted to the Board.
- (711) A new or inactive candidate who is a licensed architect in a qualifying foreign country, as defined in Section 117(c)(2), shall prior to licensure:
 - (A) complete IDP, or IAP, the requirements as referenced in subdivision (b)(2) or follow the requirements set forth in Section 121; or
 - (B) submit to the Board:
 - (i) 1. proof of licensure in the qualifying foreign country,
 - (ii) 2. an Employment Verification Form on his or her their own behalf documenting five years of practice of architecture as a licensed architect in the qualifying foreign country,
 - (iii) 3. an Employment Verification Form documenting at least one year of experience under the direct supervision of an architect(s) licensed in a United States jurisdiction granted at 100% credit or at least two years of experience under the direct supervision of an architect(s) registered in a Canadian province granted at 50% credit, and
 - (iv) 4. documentation of five years of education equivalents as defined in Section 117. Both documents referred to in subdivision (b)(7)(A) are hereby incorporated by reference.
- (812) Effective January 1, 2005, a A new or inactive candidate who is a licensed architect in a non-qualifying foreign country and one who is a licensed architect in a qualifying foreign country but who does not submit all of the items prescribed in subdivision (b)(711) shall apply as a new candidate and meet the requirements prescribed in subdivisions (b)(1) and (b)(2) of this section, or follow the requirements set forth in Section 121.
- (c) Effective July 1, 1999, a re-examinee applying for eligibility for the ARE shall submit a Test Application Form, 19C-11 (3/2006), and accompanied by the eligibility review fee specified in Section 144(a). Upon determination that the candidate is eligible, the Board shall transmit the candidate's eligibility information to NCARB or its authorized representative for entry into NCARB's database. For a candidate whose application is submitted on or after July 1, 1999 and who has been determined to be eligible, such eligibility shall be retained while the candidate is active in the examination process. Test Application Forms shall be accepted on a continuous basis throughout the year.

- (d) A candidate who had a valid eligibility on file with the Board on or before June 30, 2008 may schedule with NCARB or its authorized representative to take one or more division(s) of the ARE without first enrolling in IDP.
- (e) A candidate who did not have a valid eligibility on file with the Board on or before June 30, 2008 may only schedule with NCARB or its authorized representative to take one more division(s) of the ARE after first enrolling in IDP by establishing an NCARB Council Record.
- (fc) The Board shall retain the file of a candidate who is active in the examination process as a candidate of the Board. The Board may purge the candidate file of an inactive candidate. An inactive candidate who wishes to reapply to the Board shall be required to apply in accordance with this section by submitting the required documents to allow the Board to determine the candidate's current eligibility. For a candidate applying for the ARE, the eligibility review fee specified in Section 144(a) shall be required follow the requirements set forth in subsection (b)(3).
- (d) The Board shall retain for a twoseven-year period, transcripts, Employment Verification Forms, and other supporting documents received from individuals who have not submitted an Aapplication for Eeligibility Eevaluation. Thereafter, the Board may purge these documents.
- (e) Candidates who are licensed as an architect in another United States jurisdiction shall submit an application for eligibility evaluation as set forth in subsection (b)(3) and follow the requirements set forth in Section 121.
- (f) Candidates must complete the California Supplemental Examination (CSE) prior to licensure and follow the requirements as set forth in Section 124.
- (g) Upon completion of the CSE, each person desiring licensure as an architect shall furnish a full set of fingerprints as prescribed by Section 5552.1 of the Code and file a completed application for licensure with the Board which shall contain the following:
 - (1) Fee specified in Section 144 for an original license unless waived per subsection (b), paragraph (6);
 - (2) Candidates who had applications expedited pursuant to subsection (b) paragraph (4), (5), (6) or (7) shall have the application for licensure expedited;
 - (3) Social Security Number or Individual Tax Identification Number;
 - (4) First, middle, last name and suffix (if applicable) as they want it printed on their license. Only the candidate's legal name or initials are permitted and nicknames are not permitted;
 - (5) Contact information including candidate's address of record, daytime and evening telephone numbers, and email address (if any);

- (6) A disclosure regarding whether the candidate has, within the preceding seven years from the date of the application, had a license, permit, registration, or certification ("license") that was formally disciplined by a licensing board in or outside of California;
 - (A) For the purposes of paragraph (6), "disciplined" shall mean suspended, revoked, placed on probation, public reproval, reprimand or any other form of restriction placed upon any other license, registration, certification or permit that the candidate held or currently holds. A candidate shall not be required to disclose any discipline that was based upon a conviction that has been dismissed pursuant to Section 1203.4, 1203.4a, 1203.41, 1203.42, or 1203.425 of the Penal Code or a comparable dismissal or expungement.
 - (B) If the candidate answers in the affirmative to the disclosure question in paragraph (6), the candidate shall provide all of the following as part of the application:
 - (i) the type of disciplinary action taken (e.g., revocation, suspension, probation),
 - (ii) the effective date of the disciplinary action,
 - (iii) the license type,
 - (iv) the license number,
 - (v) the name and location of the licensing board,
 - (vi) an explanation of the violations found by the licensing board; and,
 - (vii) any statement or documents showing the candidate's rehabilitation efforts or any mitigating information that the candidate would like the Board to consider; and,
- (7) A statement signed under penalty of perjury of the laws of the State of California that the information provided on the application or any accompanying attachments provided with the application is true and correct.

Note: Authority cited: Sections 115.4, 5526 and 5552.5, Business and Professions Code. Reference: Sections 30, 115.4, 115.5, 115.6, 135.4, 144, 144.5, 480, 5550, 5550.5, 5551, 5552, 5552.1 and 5552.5, Business and Professions Code.





INTERN DEVELOPMENT

JULY 2015

Introduction	2	IDP Steps	6	IDP Requirements	9	Tasks	18	Additional Opp.	30
What is IDP?	2	Establish NCARB Record	6	El bility Requirements	9	Tasks Index	18	Additional Opportunities	
What is NCARB?	2	Identify IDP Supervisor		Kepo ting Requirements	9	Pre-Design	19	for Jurisdictional Experience	
NCARB Services	3	Identify Mentor		Employment Requirements	9	Design	21	Requirements	30
NCARB Record	3	Document Experience	7	Experience Settings	10	Project Management	25		
Licensure	4	Document Education	8	Supervision Requirements	11	Practice Management	28	IDP Supervisors	34
NCARB Certification	5	Transmit Your Record		Categories and Areas	12				7.4
		Take the ARE	8	Supplemental Experience	13			Resources	34
		Get Lightsed	8					IDP for Supervisors	35
		Get ACA Certified	. 8						

© 2015 National Council of Architectural Registration Boards (NCARB)

This document, effective July 2015, supersedes all previous editions of the IDP Guidelines. Please check NCARB's website, www.ncarb.org, regularly for updates to this publication and for the most current information regarding the Intern Development Program (IDP) and the experience requirement for NCARB certification.

INTRODUCTION

What is IDP?

The Intern Development Program (IDP) 2 is an essential step in the path to become an architect. Your journey typically begins in a school of architecture: however, it does not end there. Ultimately, through the IDP you will learn about the daily realities of architectural practice, acquire comprehensive experience in basic practice areas, explore specialized areas of practice, develop professional judgment, and refine your career goals. IDP is designed to help you realize those goals.

The IDP was created jointly in the 1970s by the National Council of Architectural Registration Boards (NCARB) and the American Institute of Architects (AIA). The IDP is developed and administered by NCARB.

In most jurisdictions, completion of the IDP is a requirement for initial registration. The IDP identifies the comprehensive experience that is essential for competent practice. The program is structured to prepare you to practice architecture independently upon initial registration.

What is NCARR?

The National Council of Architectural Registration Boards, a nonprofit organization, is a federation of the architectural licensing boards in each of the 50 states, the District of Columbia, Guar Puerto Rico, and the U.S. Virgin Islands, These 54 boards con tute NCARB's membership.

NCARB serves to protect the public health, sa welfare by leading the regulation of the practice ture through the development and applica licensure and credentialing of architects. for establishing, interpreting, and eg al standards for architectural licensure.

hes that individual states or The U.S. Constitution esta er to regulate the practice iurisdictions maintain: ing the registration of architects. Each of of architecture, inclu as instituted a set of registration when satisfied, results in the granting of a tice architecture within their jurisdiction. license to

What is an Intern?

In the architecture profession. an "intern" is any person who by means of their education or experience has qualified to enter the IDP.

In this document, the term intern refers to any individual in the process of satisfying a registration board's experience requirements. This includes anyone not registered to practice architecture in a U.S. or Canadian jurisdiction, graduates from NAAB-accredited programs. architecture students who acquire acceptable experience prior to graduation, and other qualified individuals identified by a registration board.

Only individuals who are licensed by a board of architecture may call themselves architects.

The term "licensure" is used to denote the actual issuance and maintenance of an architectural license. Licensure is part of registration. This document refers to licensure and registration interchangably.

NCARB Record

Throughout your career, your Record becames a detailed, erified record of your education, experience, and examination used to NCARB Record is confidential and maintained on a secure server. The conestablish qualification for licensure, and acation. Ider directly or provided to the registration board identified by the Record holder. tents may only be discussed with the Record N

Establishing a Record is essential for documenting the IDP and accessing the ARE. Your NCARB Record gives you access to the online reporting system for the timely and accurate reporting of IDP experience. It is also the first step for those seeking eligibility to take the ARE, or for foreign educated applicants who are having their education evaluated through the Education Evaluation Services for Architects (EESA).

INTRODUCTION

INTRODUCTION: NCARB SERVICES

NCARB has a variety of roles in the licensure process, including the development and administration of the IDP, the Architect Registration Examination® (ARE®), and NCARB certification, which facilitates reciprocal licensure. With millions of digital images in its holdings—offical transcripts, verified employment records, examination scores, and more—NCARB is also the official custodian of secure and confidential records for thousands of interns, architects, and registration boards. These records are housed, managed, and evaluated by NCARB and then, at various points in the licensure process, can be transmitted to the registration boards of an individual's choosing ACARB services include:

For Students

- Supports educators in providing accurate information on the licensure process.
- Supports the American Institute of Architecture Students (AIAS) in their mission to promote excellence in architecture education, training, and practice.
- Provides funding for new curriculum initiatives that integrate practice and education.
- Engages AIAS on relevant NCARB committees to contribute to the process of creating NCARB standards for registration.
- Supports the National Architectural Accrediting Board (NAAB) in the development of standards for accredited architectural education.
- Visits schools, AIAS chapters, and NAAB schools across the country to promote the value of licensure and benefits of NCARB certification.
- Supports the Architect Licensing Advisors Community 2.

For Interns

- Compiles and evaluates a comprehensive record of credentials.
- Stores secure, confidential, and comprehensive Records to assist their path to licensure.
- Develops and administers the IDP.
- Develops and administers the ARE.
- Creates tools to assist intems in completing the intemship and examination process.
- Compiles, evaluates, and transmits an intern's Record in support of exa tion or initial registration.
- Visits AIA chapters and firms aci the country to promote the values licensure and the benefit certification.
- Engages integ standards for cess of creat registration.
- the Architect Licensing
- mmunity 🗹 .

For Architects

- Compiles and evaluates a c sive record of creder
- Stores secure, confident prehensive Record career path.
- Develops a gis ation to its Member standards ¹ reciprocity between
- ARB Certificate to archimeet the national standards ed in this guideline.
- Maintains an architect's Record in a condition suitable for transmittal to a iurisdiction.
- Transmits an architect's NCARB Record or Certificate to a jurisdiction in support of reciprocal registration.
- Visits AIA chapters and firms across the country to promote the values of licensure and the benefits of NCARB certification.
- · Provides continuing education opportunities through the Monograph Series 2.

or Registration Boards

- Stores secure, confidential, and comprehensive Records on NCARB Certificate holders and NCARB Record holders.
- Develops and recommends Model Law and Model Regulations for registration boards to adopt to facilitate reciprocal licensure and help Member Boards protect the health, safety, and welfare of the public.
- Develops, administers, and maintains programs to satisfy education, experience, and examination requirements.
- Represents the interests of Member Boards before public and private agencies.
- Produces resources for interns and architects on the registration process.
- Partners with Member Boards across the country to promote the values of licensure and the benefits of NCARB certification.



INTRODUCTION: LICENSURE/REGISTRATION

Architects are responsible for the health, safety, and welfare of the people who live or work in the buildings and environments they create. You are not an architect without a license. You must be licensed by a jurisdiction in order to practice architecture within that jurisdiction. While it is possible to work within the profession without having a license, you may not practice architecture or call yourself an architect without a license. Licensure signifies to the public that you have completed the education, experience, and examination necessary to practice architecture independently.

Education

Most U.S. jurisdictions require a professional degree in architecture from a program accredited by the National Architectural Accrediting Board (NAAB) or a professional degree in architecture from a Canadian program accredited by the Canadian Architectural Certification Board (CACB) to satisfy their education requirement.

For a list of NAAB-accredited programs, visit www.naab.org 2.

Some jurisdictions may accept education equivalencies. For a guide to equivalency requirements, refer to the *NCARB Education Standard* included in the *Education Guidelines* at www.ncarb.org.

Experience

Most U.S. jurisdictions have adopted the IDP as their experience requirement for initial registration. All jurisdictions require a structured internship with direct supervision by a registered architect for some period of time. Compare the IDP with any additional experience requirement your registration board may require. Where differences exist, you must first complexity you jurisdiction's requirement; however, completing of the IDP fallitates certification and future registration is other jurisdictions.

The requirements of the IDP are outlined in these sidelines.

Examination

Every U.S. jurisdiction requires interns to pass the Afficial satisfy its examination requirement.

The ARE is a practice-based exam administered on Lyear-round basis that covers:

- Programming, Planning & Practical
- Site Planning & Design
- Building Design & Contraction Systems
- Schematic Design
- Structural Systems
- Build Sten
- C struct in Documents & Services

The content of the ARE is based on the knowledge and skills required of a recently licensed architect, practicing independently to provide architectural services. The ARE evaluates an applicant is competence in the provision of architectural services approtect the public health, safety, and welfare.

For more information concerning the ARE, refer to the ARE, Guidelines 🗓 available at www.ncarb.org.

IDP REQUIREMENTS

Registration Requirements are set by Jurisdictions

The 54 architectural registration boards, which are members of NCARB, have the legal authority to establish licensure requirements, enforce licensure laws and regulations, and respond to complaints of unlicensed or unethical practice.

Each registration board determines its own education, experience, and examination requirements for initial and reciprocal registration in their jurisdiction. Most jurisdictions have adopted the standards specified in NCARB's Legislative Guidelines and Model Law/Model Regulations

For an overview of each jurisdiction's registration requirements go to the NCARB website at www.ncarb.org/Reg-Board-Requirements

Since each jurisdiction may change its rules, statutes, and regulations at any time, it is always advisable to check with the individual board to verify registration and practice requirements.





INTRODUCTION

INTRODUCTION: NCARB CERTIFICATION

Many architects choose to seek NCARB certification following initial licensure. The NCARB Certificate facilitates reciprocal registration among all 54 NCARB Member Boards, and 11 Canadian provincial associations. The NCARB Certificate signifies that you have met the national standards established by the registration boards.

To qualify for NCARB certification, you must satisfy all of the Requirements for certification outlined in Certification Guidelines . Requirements include: good character; satisfaction of NCARB's education, experience, and examination requirements; and a current registration to practice architecture issued by an NCARB Member Board

While NCARB certification facilitates reciprocity, it does not provide you the privilege to practice architecture. You must be registered in each jurisdiction before you are permitted to seek work or are qualified to practice architecture. In some jurisdictions the NCARB Certificate allows the benefit of soliciting work or participating in a design competition prior to licensure. See the licensing requirements page on ncarb.org.

Renefits of the NCARB Certificate

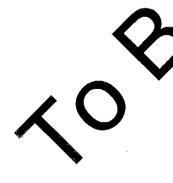
- PRESTIGIOUS CREDENTIAL By obtaining and maintaining the NCARB Certificate, an individual has demonstrated that they have met the established standards for certific tion. An architect who has an active NCARB Certifica may use the letters "NCARB" after his/her name.
- **RECIPROCITY** The NCARB Certificate makes obtain reciprocal registration in other ju many registration boards require the NCARL for reciprocal registration. Most NC4 accept the NCARB Certificate as a p port reciprocal registration.
- te ves you the mobil-MOBILITY - The NCARB Cer f vour work interests ity to seek work where center solely on profests within the jurisdiction where you ertificate vou are prepared are licensed, with they move or expand across to meet your
- MPET! VE EDGE Many architectural firms consider on an important factor in hiring and promouse they know that an architect with an NCARB Certificate provides the firm with greater flexibility when bursuing opportunities and expanding their practice. Adbnally, some jurisdictions allow the benefit of soliciting work or participating in a design competition prior to licensure if you hold an NCARB Certificate.
- SECURITY Your records are maintained on a secure server and are ready when you are, eliminating the need to worry about misplaced records or obtaining necessary verifications from a previous employer who may no longer be in business.
- **CONTINUING EDUCATION** Both mini-monographs and monographs are available to NCARB Certificate holders for free!

Save Money

Interns can save money just by keeping their NCARB Record active while they complete the steps for licensure. If you have a professional degree from a NAAB-accredited program and have completed the IDP, you'll meet the requirements for NCARB certification when you pass the ARE and receive your initial license.

The cost to keep your NCARB Record active while you pursue your initial license is just \$75 a vear.

If you maintain an active Record in good standing, the application fee for NCARB certification (\$1,500) will be waived and you will receive a 50 percent discount on Certificate renewals for the first three years of service.



IDP STEPS

Step 1

ESTABLISH YOUR NCARB RECORD

To start participating in the IDP, you must have an NCARB Record.

To create your NCARB Record, go to the "My NCARB" section I on the NCARB homepage, and click on "establish record." Once you have established your account, add the NCARB Record service. If you are interrupted in process or need additional information to complete the application, you can save it and return later to complete it.

In order to establish an NCARB Record and receive your NCARB Record number, you must complete the application and submit payment. Once you click "Submit," you will receive two e-mails. The first will confirm receipt of your payment. The second will assign your NCARB Record number and provide further instructions.

Refer to the NCARB Fees

for establishing and maintaining your NCARB Record. All fees are subject to change, and are non-refundable unless otherwise noted.

If you have applied for an NCARB Record in the past, please do not reapply. You should reactivate your existing Record by logging into your NCARB Record online 2 and selecting the Annual Renewal option. All renewals and reactivations can be submitted online.

Step 2

IDENTIFY YOUR IDP SUPERVISOR

Your IDP supervisor is the individual who supervises you on a daily basis and has responsibility for and profes sional knowledge of your wo supervisor is required to information you submit ence report is true,

Refer to the IDP supervisor. when identi

Step 3

IDENTIFY YOUR MENTOR

A mentor is a loval advisor, teacher, or coach. You have the option to select a mentor whom you feel will make a longterm commitment to your professional growth. You should choose a mentor. outside of your office so that you can gain insight and perspective independent of your daily work experience.

Refer to the supervision requirements to identify who can serve as your mentor for IDP.

Refer to www.aia.org/mentorship @ for more information about the AIA mentorship program.



IDP STEPS

Step 4

DOCUMENT YOUR EXPERIENCE

The online reporting system allows you to document your experience directly into your NCARB Record. Log into "My NCARB" (to access your Record and to document your experience regularly.

Upon submission of your experience report through the online reporting system, your supervisor will receive notification that an experience report is ready for review. You and your supervisor should meet to go over your experience. Your supervisor must approve your experience report, thereby certifying the information furnished by you is true and correct, and that you performed the work competently.

There are no circumstances in the IDP that allow you to verify your own experience.

All experience is subject to review and evaluation by NCARB for compliance with the program.

Learn more about NCARB's online reporting system here 년.

Repeat Step 4 Often

You must submit your experience report to NCARB at specified intervals according to the reporting requirements.

- All experience reports must be submitted electronically through the online reporting system.
- You will not be able to submit a report that is in the "saved" status if it contains experience more than five years in the past.
- To comply with the reporting requirements, your experience reports must be in the submitted or approved status within the online reporting system.
- In the submitted status, a sur sor can return a report to modifications or edits.
- Submitted experience hours ca be lost if they are dea and rejected by a s quirements of the ID

All Experience Must be Verified

In most settings, your experience must be verified by your IDP supervisor. There are opportunities within supplemental experience that may be verified by a mentor.

supervision requirements. Make sure you review and underst

Changing Employ

During the cours erticipation, personal circumstances or external factors can t opportunities. If you change employers, be sure to: result in ne

- xperience prior to leaving your current employer. All experience t your current employer must be certified by your current IDP supervisor. vour IDP supervisor at your new employer.
- ent your experience at your new employer (after meeting the employment quirements). All experience earned at your new employer must be certified by your new IDP supervisor.





SUPERVISO

ADDITIONAL STEPS

Document Your Education

Upon graduation, you must provide a copy of your final transcript to NCARB.

- Download and mail the transcript request forms and any associated fee to your school(s).
- Each transcript must be returned directly to NCARB by the school. NCARB will only accept official transcripts submitted by the school.

Transmit Your NCARB Record

Registration boards are required to examine and maintain a record of the qualifications of each applicant for registration. To satisfy this requirement, a complete copy of your NCARB Record may be transmitted to a jurisdiction to support your application for initial or reciprocal registration. All NCARB Member Boards accept the NCARB Record for initial registration.

Transmittal of your Record in support of initial registration is only available for active Record holders.

Take the ARE

Does your jurisdiction allow you to take the ARE before completion of the IDP?

Each jurisdiction establishes its own application procedures for examination. As soon as you determine where you will seek initial registration you should request application materials from your jurisdiction. Review your jurisdictional requirements of for licensure.

You must notify NG-RB or your intent to apply for examination. You make the request from "My NCARB" ...

For more at the ARE, visit the "Setting Started with the ARE" worage d.".

Get Licensed

All jurisdictions require individuals to be licensed (registered) before they now call themselves architects as a contract to provide as bitect ral services. Yild man to contact your regist to an briard to find out them equilibriuments and to complete the licensure process.

The stration board will ditermine if you have met one requirements for licensure. In addition to the education, experience, and examination requirements, there may be additional jurisdictional requirements. For more information, check the Registration Board Licensing Requirement page on www.ncarb.org.

Get NCARB Certified

The NCARB Certificate signifies that you have met the national standards established by the registration boards.

Upon receiving your initial license to practice, notify NCARB in writing at customerservice@ncarb.
org. NCARB will update your Record to reflect your new status and follow up with you if you are interested in seeking an NCARB Certificate. You can also notify us of your initial licensure and convert directly through "My NCARB" .

If you maintain an active Record in good standing, the application fee for NCARB certification (\$1,500) will be waived and you will receive a 50 percent discount on Certificate renewals for the first three years of service.

Monitor your NCARB Record status through "My NCARB" 2. This will allow you to make sure processes are taking place in a timely manner. For example, once you graduate, your transcript will need to be submitted to NCARB from your school(s). By monitoring your Record, you'll be able to determine if there are hold-ups.

Transmittal Requests

To authorize (CASE) to transmit your Record, select "Leques a Trans nittal" online at "My NCARB" of concess instructions on transmitting your NCARB accord to the NCARB Member Board of your choice of you cannot access this online service or need assistance with your request, please contact customerservice@ncarb.org.

IDP STEPS

Jurisdictional Requirements

When you request transmittal of your NCARB Record to an NCARB Member Board, NCARB will try to apprise you of any additional requirements that exist for that jurisdiction. However, you should confirm specific requirements directly with the jurisdiction prior to seeking registration. Please review the Registration Board Licensing Requirement page on www.ncarb.org to determine the specific requirements for reciprocal registration in any jurisdiction.

IDP REQUIREMENTS: ELIGIBILITY, REPORTING, AND EMPLOYMENT

Eligibility Requirements

You can earn IDP experience once you have successfully graduated from high school or an established equivalent.

Reporting Requirements

All experience must be submitted online through the online reporting system or My IDP I mobile app—free for iPhone and Android.

To earn full credit for experience, interns must submit all experience including supplemental experience in reporting periods of no longer than six months and within tw months of completion of each reporting period.

Experience reported beyond the two-month filir od and up to five years after the date of th will be accepted at a reduced value of fifty percent) toward the IDP requiremen

Provisions have been made for the two-month filing period. the reporting requi ons, please refer to the NCARB w

Please note: Architect egistered in a U.S. or Canadian cumenting experience for the purpose MCARB Certificate are not subject requirements when retroactively their experience. However, they must their experience through the online report-

Employment Requirements

To earn experience in setting A, setting O, "Design or Construction Related Employment" within setting S. scenarios in "Construction Work" within onal poortunities, you must be employed.

- internships are not eligible to earn experiice hours with the exception of the approved Community-Based Design Center/Collaborative as defined in experience setting S.
- No experience may be earned outside of the U.S. or Canada, except at an organization engaged in the practice of architecture, an approved Community-Based Design Center/Collaborative as defined in experience setting S, or through Leadership and Service defined in experience setting S.
- To earn experience in Teaching or Research as defined in Additional Opportunities, you must be employed by the institution.



IDP REQUIREMENTS: EXPERIENCE SETTINGS

You earn experience hours in experience settings. Experience settings are defined by the type of organization, the work performed, and who verifies the experience. NCARB recognizes three experience settings:

A: Practice of Architecture

1.860 HOURS MINIMUM

Direct supervision by an IDP supervisor licensed as an architect in a U.S. or Canadian jurisdiction in an organization engaged in the lawful practice of architecture.

- The definition of the "lawful" practice of architecture is determined by individual jurisdictions. For more mation contact your registration board 2.
- You must earn a minimum of 1,860 hours in experience setting A. There is no maximum number of may earn in this experience setting.

O: Other Work Settings

1.860 HOURS MAXIMUM

in an organization not Direct supervision by an IDP supervisor licensed as an architect in a U.S. or Cana engaged in the practice of architecture.

angaged in the practice of architecture Direct supervision by an architect not registered in the United States/Ca outside of the United States or Canada.

ling as a structural, civil, mechanical, fire protec-Direct supervision by a landscape architect or registered eng tion, or electrical engineer in the field of building construction

S: Supplemental Experience

Opportunities to earn experience hours outside a traditional work setting. Many of the supplemental experience opportunities may be completed whether or not employed. To earn IDP credit, experience earned through supplemental experience may not earn academic credit.

Academic Internships

Many schools have programs where interns work es as part of their degree curriculum. Any a that is integrated into an academic gram. Tether as a requirement or as an considered an academic internship.

academic internship includes employment within Experience Setting A or O, it may earn credit for IDP while earning academic credit at the same time. The employment must meet all the stipulations of Experience Setting A or O in order to qualify, including the eligibility, reporting, and employment requirements.

Reporting Academic Internships

 Experience as part of an academic internship is reported using the online reporting system and is submitted in the same fashion as any other Experience Setting A or O employment. Academic internship programs need not be pre-approved by NCARB, nor identified within the online reporting system.

Tip

If you are interested in specific programs at your school, please contact your school's architect licensing advisor. If you are not sure who your architect licensing advisor is, check the Architect Licensing Advisor section of www.ncarb.org 2.



IDP STEPS

IDP REQUIREMENTS: SUPERVISION

Supervision Requirements

IDP SUPERVISOR

Your IDP supervisor is the individual who supervises you on a daily basis and has responsibility for and professional knowledge of your work. Your IDP supervisor is required to certify that the information you submit on your experience report is true and correct and that you performed the work competently.

IDP supervisors are usually registered architects; however, in certain experience settings your IDP supervisor may be a professional from another discipline.

In experience settings A and opportunities within O your IDP supervisor must be licensed per the experience settings, but not necessarily in the jurisdiction where they are located.

If you are earning experience in New York, you must contact the New York board to verify its supervisor reauirements.

DIRECT SUPERVISION

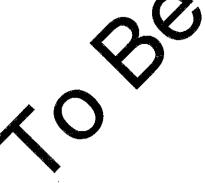
"Direct supervision" of interns shall occur either through personal contact or through a mix of personal contact and remote communication (e.g. e-mail, online markups, webinars, internet) such that the IDP supervisor has control over the work of the intern and has sufficient professional knowledge of the supervised work so that the IDP supervisor can determine that the intern u derstands and is performing his or her work experi within the professional standard of care.

To earn experience hours in workplag scribed in this document, the interthe direct supervision of an IDB and foster sor shall verify the experience a professional relati professional asse etween the intern and the supervisor.

MENTOR

have many mentors throughout your career. A fined as a loval advisor, teacher, or coach. In ere are opportunities for your mentor to certify applemental experience opportunities and proidance in your professional development.

To serve as your mentor for the IDP, the individual must hold a current license to practice architecture in a U.S. or Canadian jurisdiction; however, your mentor does not have to be registered in the jurisdiction where you are located





IDP REQUIREMENTS: EXPERIENCE CATEGORIES AND AREAS

3,740 Experience Hours

In order to satisfy the IDP experience requirement, you must document required hours in each of the 17 experience areas. IDP experience can only be gained in experience settings recognized by NCARB.

Experience Areas

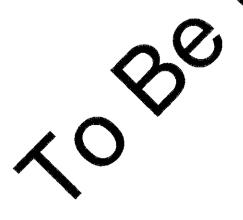
The four experience categories include 17 experience areas. To complete the 3,740 required hours, you must satisfy the minimum hours required in each experience area.

Required Hours

Hours documented in each IDP experience area that reflect the competent performance of the tasks defined in that area.

Reporting Hours

All hours must be submitted in accordance with the reporting requirement. It is important to note that some jurisdictions may require additional experience and/or have a minimum employment duration requirement. NCARB recommends that interns co to report all hours. Doing so will help facilitate licensure and reciprocity in jurise with different experience requirements.



Pre-Design	Required Hour
Programming	80
Site and Building Analysis	80
Project Cost and Feasibilit	40
Planning and Zoning Posulations	6
TOTAL	260
Design	Required Hour
Schemati Doug	32
Engineering vs. ms	36
Construction Cost	12
Co. Sar Regulations	12
Da ign Development	32
Co struction Documents	1,20
Vaterial Selection and Specification	16
TOTAL	2,60
Project Management	Required Hour
Bidding and Contract Negotiation	12
Construction Administration	24
Construction Phase: Observation	12
General Project Management	24
TOTAL	72
Practice Management	Required Hou
Business Operations	8
Leadership and Service	8
TOTAL	16

TOTAL HOURS

3.740

	OPPORTUNITY	WHETHER OR NOT EMPLOYED?	WHO APPROVES	WHERE THE HOURS GO	HOURS EARNED
Supplemental Experience There are several opportunities to earn hours through supplemental experience. However, each opportunity has specific limitations in terms of maximum allowable hours. Hours earned through supplemental experience are credited to the specific experience category or area in which they are earned.	Design or Construction Related Employment	See employment requirements	IDP Supervisor	Any IDP experience area	Up to 930 hours
	Leadership and Service	Yes	See page 14	Leadership and Service	Up to 320 hours, 80 hours minimum
	Community-Based Design Center/Collaborative	Yes	"Designated IDP Supervisor"	Any lan expension area except Leadership and expice	Up to 40 hours per area
	CSI Certification: CCCA CSI Certification: CCS Design Competitions	Yes	NCARB	Construction Administration	ance area in cties, s, s, s
		Yes	NCARB	at Specification	of 40 hours per IDP experience combination of 600 total hours.
		Yes	Mentor	Any IDP experience area except Leadership and Service	Up to 40 hours per area Up to 40 hours per area
	Emerging Professional's Companion (EPC)	Yes	OP Structry iso. The Markon	Any IDP experience area	Maximum of 40 hours per IDP experience any combination of opportunities. Maximum of 600 total hours.
	NCARB's Professional Conduct Monograph	Yes	NCARB	Business Operations	laximum cany 9l
	Site Visit With Mentor	Yes	Mentor	Construction Phase: Observation	Up to 40 hours
		Ø			

Design or Construction Related Employment

930 HOURS MAXIMUM

Design or construction related activities under the <u>direct supervision</u> of a person experienced in the activity (e.g. analysis of existing buildings; planning; programming; design of interior space; review of technical submissions; management of building construction activities).

REPORTING DESIGN OR CONSTRUCTION RELATED EMPLOYMENT

• Experience must be submitted in compliance with the reporting requirements.

Leadership and Service

80 HOURS MINIMUM 320 HOURS MAXIMUM

Qualifying experience is pro bono, in support of an organized activity or in support of a specific organization. There must be an individual who can certify to NCARB that you have performed services in support of the organization.

APPROVAL OF LEADERSHIP AND SERVICE

Whenever possible, the individual certifying your Lodership and Service experience should the position charge of the activity at the organization. However, your IDP Supervisor or mentor can always at Leadership and Service experience.

You may satisfy our leavership and service requirement in any combination. The following categories:

- Design Industry Volated (construction, arch services planning & development)
 existable at for Humanity, mediator at City
 Plansing of arrettes
- sation related
 - exteritic at design review, ESOL teacher, articipation in high school career day
- Strengthening of community
 ex: volunteering for food drives or soup kitchens
- Regulatory or professional organization ex: volunteering for AIA or USGBC, Boy/Girl Scouts

REPORTING LEADERSHIP AND SERVICE

IDP STEPS

 Experience must be submitted in compliance with the reporting requirements.

Additional Opportunities

40 HOURS MAXIMUM PER EXPERIENCE AREA 600 HOURS MAXIMUM

You have earlied maximum of 40 hours in each of the IDP experience areas by completing any combination of the following NCARB-recognized supplemental experience opportunities:

- CSI Certification: CCS & CCCA
- Community-Based Design Center/Collaborative
- Design Competitions
- Emerging Professional's Companion (EPC)
- NCARB's Professional Conduct Monograph
- Site Visit With Mentor

You may not earn more than **600 hours** through any combination of these qualifying supplemental experience opportunities.



Community-Based Design Center/Collaborative

Interns may earn up to 40 hours in each IDP experience area (except for Leadership and Service) for volunteer service in support of a pre-approved charitable organization outside of a recognized experience setting or academic requirement.

Community-Based Design Center/Collaborative organizations must apply to NCARB to be recognized for the purpose of IDP credit.

The organization must be pre-approved by NCARB before the experience occurs.

For the list of qualifying Community-Based Design Center/Collaborative organizations currently recognized by NCARB, please check our website ば.

Organizations interested in applying to NCARB should contact idp@ncarb.org.

To be considered as a recognized organization, the Community-Based Design Center/Collaborative must meet the following criteria:

- The organization must have 501(c)(3) status as a charitable organization.
- The work must be in support of "building" or "planning" projects.
- The organization must have an established ongo ing relationship with an architect who can ex direct supervision over the work of the inte This individual will be considered the IDP supervisor" for the organization.
- · The work performed by the or be documented as related to ence areas and certified, vactice of supervisor" as directly architecture

REPORTING COM ITY-BASED DESIGN CENTER/ COLLABORATIVE EXP

- supervisor for the organization must ap-
- oust be submitted in compliance with ting requirements.

CSI Certifications: CCS & CCCA

Interns, whether or not employed in a qualified experience setting, may earn hours for completing the following CSI artifications:

Construction Specifier (CCS): 40 hours in lection and Specification for passing the

SI Certified Construction Contract Administrator (CCCA): 40 hours in Construction Administration for passing the CCCA certification.

Information regarding the Construction Specifications Institute is available at www.csinet.org .

REPORTING CSI CERTIFICATION

- You must upload the CSI certificate documenting completion of the program
- · Once reported, the CSI Certification is reviewed and approved by NCARB.
- Experience must be submitted in compliance with the reporting requirement.



INTRODUCTION

Design Competitions

Interns may earn up to 40 hours in each IDP experience area (except Leadership and Service) for completion and submission of a design competition entry outside of a recognized experience setting or academic requirement. Competitions completed for a firm while employed count for IDP credit under the related experience setting.

The design competition must be completed under the supervision of a mentor and meet the following criteria:

- Align to at least one of the IDP experience areas
- Be for a "building" or "planning" project
- Be a formally structured competition with specified submission requirements
- Sponsored by a recognized business entity, governmental agency, or professional association
- The intern must be appropriately credited on the competition entry.

WORK PRODUCT

It is required that interns retain copies of all documentation related to design competitions completed for IDP credit for a period of at least three years beyond the date the experience is approved by their mentor.

REQUIRED DOCUMENTATION

- You must upload a complete Design Competition Verification Form
- To gualify for IDP credit, the competition must be completed and submitted in co with the published design competition requirements.

REPORTING DESIGN COMPETITIONS:

- You must upload your completed Design Competition Verification Form.
- Experience must be submitted in compliance with the reporting requirement.

EXPECTATIONS

Intern

- Research and identify possible design competitions
- Select appropriate competition with mentor approval
- Determine and document a
- Develop competition entry
- Review work with ment
- Submit competition e
- Complete the
- ce through the online and upload the verification form reporting sy

Mentor

- ossible competitions with intern
- competition selection
 - osed schedule of work
- competition work with intern on a
- view final competition entry prior to submission

IDP STEPS

The Emerging Professionals Companion (EPC)

Interns whether or not employed in a qualified experience setting can earn up to 40 hours in each experience area by ampleting activities in the Emerging Profes-Con panion (EPC).

complete EPC activities for IDP hours under ervision of either their IDP supervisor or mentor.

- EPC. located at www.epcompanion.org 2. is an IDP enrichment resource. The EPC provides free web-based experience opportunities outside of the studio or work environment.
- The EPC chapters are aligned with the IDP experience areas.
- Each chapter includes activities that are identified as qualifying for either core or elective credit.
- Each activity is worth eight hours.
- Only activities identified as qualifying for core credit can be applied to your required hours.
- Interns can earn a maximum of 600 hours through EPC with no more than 40 hours earned in any one of the IDP experience areas.

If an intern has already completed the maximum allowable of 40 hours in a given experience area through any combination of supplemental experience, then EPC activities completed in that experience area will be applied to any additional experience requirements for your jurisdiction or for the purposes of reciprocity.

EPC activities completed for IDP credit may not receive academic credit.

(continued on next page)

The Emerging Professionals Companion (EPC) continued

WORK PRODUCT

It is required that interns retain copies of all documentation related to EPC activities completed for IDP credit for a period of at least three years beyond the date the experience is approved by their mentor or IDP supervisor.

REPORTING EPC

- If you are not an AIAS or AIA associate member. you may obtain a temporary AIA customer number by completing the webform at www.aia.org **置**. Contact the AIA at emergingprofessionals® aia.org with any additional questions.
- · Associate members of the AIA may use their associate number to report continuing education.
- EPC activities must be reviewed and approved by your IDP supervisor or mentor.
- Experience must be submitted in compliance with the reporting requirement.

NCARB's Professional Conduct Monograph

Interns, whether or not employed, may earn 16 hours in Business Operations by reading the NCARB Professional Conduct Monograph and passing the related guiz.

NCARB monographs are written by experts in their fields and explore topics relevant to architectural practice. NCARB monographs may be completed by architects to satisfy their continuing education requirements or by interns for IDP credit, interns completing NC monographs for IDP hours will not be eligible to re the monograph for continuing education cra

ACCESS TO NCARB'S PROFESSIONA MONOGRAPH

Interns may download a PDF o Conduct Monograph at no d NCARB Record.

ROFESSIONAL CONDUCT REPORTING NCAR MONOGRAPH

- pass the quiz. The quiz will be available ur NCARB Record.
- do not pass the quiz may repeat the
- vill automatically earn IDP hours upon pass-

Site Visit With Mentor

Interns may earn up to 40 hours in Construction Phase: Observation for visiting construction sites with their mentor

rust be outside of a recognized experi-

- Opportunities where an intern can see the progress of a job over time are ideal; however, single visits to a site are acceptable.
- It is beneficial to be able to review and discuss the project relative to the drawings
- The experience should be interactive with opportunities to discuss how issues related to the specific project were resolved.
- The discussion should include why particular design decisions were made.
- Interaction with members of the design and construction industry involved in the project is encouraged.

The site visit should include a level of learning consistent with what an intern could expect to learn if their firm was working on the project.

REPORTING SITE VISIT WITH MENTOR:

- Your mentor who lead the site visit must approve your experience.
- Experience must be submitted in compliance with the reporting requirement.



The requirements for IDP are based on the tasks and knowledge/skills necessary to practice architecture independently. Each experience area has tasks and knowledge/skills that have been derived from the Practice Analysis of Architecture 2. Upon completion of the IDP, you should be able to complete the tasks associated with each experience area.

Category 1: Pre-Design

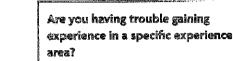
Programming Site and Building Analysis Project Cost and Feasibility Planning and Zoning Regulations Category 2: Design

Schematic Design Engineering Systems **Construction Cost** Codes and Regulations Design Development **Construction Documents** Material Selection and Specification Category 3: Project Man

Bidding and Contract Construction Administr Construction Phase General Project M

Category 4: Practice Management

Business Operations Leadership and Service



Use these tasks as reference when discussing experience opportunities with your IDP supervisor or mentor.





PRE-DESIGN PROGRAMMING

Minimum Programming Experience: 80 Hours

DEFINITION: The process of discovering the owner/client's requirements and desires for a project and setting them down in written, numerical, and graphic form.

TASKS

AT THE COMPLETION OF YOUR INTERNSHIP, YOU SHOULD BE ABLE TO:

- · Assess the client's needs, opportunities, and constraints
- Develop and/or review a program with the client
- · Develop a vision and goals for the project
- Develop or review client's design standards and guidelines
- · Establish sustainability goals for the project
- · Define the scope of the pre-design services

KNOWLEDGE OF/SKILL IN

- Architectural programming including working with clients to define their reds
- Facilities planning (e.g., building use; building conditions; systems conditions, structure; space allocation)
- Space planning
- Sustainable design
- · Contract negotiation (e.g., fees, scope, schedules)
- Oral and written communications
- Critical thinking (e.g., analysis, synthesis, and evaluation of formation)
- Interpersonal skills (e.g., listening, diplomacy, responsiveness)
- Team building, leadership, participation
- Creativity and vision



PRE-DESIGN

SITE AND BUILDING ANALYSIS

Minimum Site and Building Analysis Experience: 80 Hours

DEFINITION: Involves research and e aluations of a project's context and may include site and building evaluation, land plan ing or design, and urban planning.

TASKS

AT THE COMPLETION OF YOUR INTERNSHIP, YOU SHOULD BE ABLE TO:

- Develop or review in ster plan
- Establish requirements of site survey(s)
- Review site survey(s)
- Review eote unical and hydrological conditions.
- •. Evalue e and compare alternative sites
- erform site analysis
- Ass ss environmental, social, and economic conditions related to project
- Document and evaluate existing conditions

KNOWLEDGE OF/SKILL IN

- Interpreting existing site/environmental conditions and data (e.g., topography, drainage, soils, local ecology environmental impact issues)
- Site planning (e.g., site selection, master planning)
- Regional impact on project (e.g., seismic, climate, transportation, economy, labor)
- Government and regulatory requirements (e.g., zoning, planning, design review)
- Community-based awareness (e.g., values, traditions, sociology, future objectives)
- Hazardous conditions and materials
- Facilities planning (e.g., building use, building conditions, systems conditions, infrastructure, space allocation)
- Site design
- Building design



PRF-DESIGN PROJECT COST AND FEASIBILITY

Minimum Project Cost and Feasibility Experience: 40 Hours

DEFINITION: Analyze and/or establish project costs relative to project conditions and owner's budget.

TASK5

AT THE COMPLETION OF YOUR INTERNSHIP, YOU SHOULD BE ABLE TO:

- Perform or review a feasibility study to determine the cost and/or technical advisability of a proposed project
- Establish preliminary project scope, budget, and schedule

KNOWLEDGE OF/SKILL IN

- Project financing and funding
- · Project delivery methods
- Construction sequencing
- Cost estimating
- Value engineering
- Life cycle analysis
- · Project budget management
- Critical thinking (e.g., analysis, synthesis, and evaluation of informa

PRF-DESIGN

PLANNING AND ZONING REGULATIONS

Minimum Planning and Zoning Regulations Experience: 60 Hours

ate applicable regulatory requirements and DEFINITION: Evaluate, reconcile, and professional design standards.

TASKS

JR INTERNSHIP, YOU SHOULD BE ABLE TO: AT THE COMPLETION

- of regulatory agencies Identify requiremand
- ubmittals for governmental approval Prepare

- Gover ment and regulatory requirements (e.g., zoning, planning, design review)
- nd approval processes
- ng codes, zoning codes, and ordinances
- ccessibility laws, codes, and guidelines
- Specialty codes and regulations (e.g., seismic, life safety, fair housing, historic preservation, energy)
- Universal design (environments usable by everyone regardless of limitations)
- Designing and delivering presentations



IDP STEPS

DESIGN

SCHEMATIC DESIGN

Minimum Schematic Design Experience: 320 Hours

DEFINITION: Involves the development of graphic and written conceptual design solutions for owner/client's approval.

TASKS

AT THE COMPLETION OF YOUR INTERNSHIP, YOU SHOULD BE ABLE TO:

- · Develop design concepts, including site design
- Prepare schematic design documents
- Apply sustainable design principles
- Apply historic preservation principles
- Prepare presentation materials (e.g., models, renderings, drawings)
- Develop project phasing plans

KNOWLEDGE OF/SKILL IN

- 3-D modeling
- · Adaptive reuse of buildings and/or materials
- Alternative energy systems and technologies
- Architectural history and theory
- Basic engineering principles
- Building design
- Building Information Modeling (BIM) technology
- Building systems and their integration
- Computer Aided Design and Drafting (CADD)
- Conflict resolution
- Construction sequencing
- Creativity and vision
- · Critical thinking (e.g., analysis, synthesis, and evaluation of information)
- Design impact on human behavior
- Design principles
- Designing and delivering presentations

- Freehand drawing and design sket
- Graphic communication
- Implications of design decisions (e.g. cost, engineering, schedule)
- Interpersonal skills (e.g., macy, responsiy

- Natural and ergy consumption) light, solar contro
- ritten communications

- patial visualization and modeling
- Sustainable design
- Team building, leadership, participation
- Universal design (environments usable by everyone regardless of limitations)
- Vertical circulation

DESIGN

ENGINEERING SYSTEMS

Minimum Engineering Systems Experience: 360 Hours

DEFINITION: Involves selecting and secify a structural, mechanical, electrical, and other systems, and integrating them to the building design. These systems are norrdance with the client's needs. mally designed by consultants

TASKS

YOUR INTERNSHIP, YOU SHOULD BE ABLE TO: AT THE COMPLETI

- sic structural elements and systems
- omg systems (e.g., structural, mechanical, electrical, fire safety, mmunications/data) and reconcile systems' conflicts
- istamable design principles

TIGE OF/SKILL IN

- daptive reuse of buildings and/or materials
- Alternative energy systems and technologies
- Basic engineering principles
- Building envelope
- Building Information Modeling (BIM) technology
- · Building systems and their integration
- · Characteristics and properties of construction materials
- Conflict resolution
- · Critical thinking (e.g., analysis, synthesis, and evaluation of information)
- Design impact on human behavior
- Design principles
- Engineering load calculations
- Hazardous materials mitigation

- Implications of design decisions (e.g., cost, engineering, schedule)
- Indoor air quality
- Interpersonal skills (e.g., listening, diplomacy, responsiveness)
- Life safety
- Life cycle analysis
- · Natural and electric lighting (e.g., daylight, solar control, energy consumption)
- Oral and written communications
- Problem solving
- Product evaluation, selection, and availability
- Sustainable design
- Team building, leadership, participation
- Technological advances and innovative building products
- Vertical circulation



DESIGN CONSTRUCTION COST

Minimum Construction Cost Experience: 120 Hours

DEFINITION: Involves estimating the probable construction cost of a project.

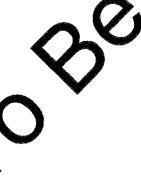
TASKS

AT THE COMPLETION OF YOUR INTERNSHIP, YOU SHOULD BE ABLE TO:

- Prepare and/or evaluate estimates of probable construction costs
- Perform value engineering of selected building elements
- Perform life cycle cost analysis of selected building elements

KNOWLEDGE OF/SKILL IN

- Alternative energy systems and technologies
- Building Information Modeling (BIM) technology
- Construction sequencing
- Cost estimating
- Critical thinking (e.g., analysis, synthesis, and evaluation of information)
- Hazardous materials mitigation
- Implications of design decisions (e.g., cost, engineering, schedule)
- Life cycle analysis
- · Product evaluation, selection, and availability
- · Value engineering



DESIGN

CODES AND REGULATIONS

Minimum Codes and Regulations Experience: 120 Hours

DEFINITION: Involves evaluating a specific poject in the context of relevant local, state, blic bealth, safety, and welfare. and federal regulations that protect

TASKS

IR INTERNSHIP, YOU SHOULD BE ABLE TO: AT THE COMPLETION

- Perform code and (e.g., building, energy, accessibility)
- ode officials
- its to approval agencies and obtain approvals

E OF/SKILL IN

- sility laws, codes, and guidelines
- ng codes, zoning codes, and ordinances
- onflict resolution
- Critical thinking (e.g., analysis, synthesis, and evaluation of information)
- Designing and delivering presentations
- Government and regulatory requirements (e.g., zoning, planning, design review)
- Interpersonal skills (e.g., listening, diplomacy, responsiveness)
- Life safety
- Permit and approval processes
- Problem solving
- Specialty codes and regulations (e.g., seismic, life safety, fair housing, historic preservation, energy)



DESIGN

DESIGN DEVELOPMENT

Minimum Design Development Experience: 320 Hours

p occurs after the owner/client has ap-DEFINITION: During design development, a project's schematic design is refined, including designing details and selecting materials proved the schematic design.

TASKS

AT THE COMPLETION OF YOUR INTERNSHIP, YOU SHOULD BE ABLE TO:

- Prepare design development documents
- Investigate and select building systems and materials
- Meet with client to refine design and obtain approvals
- · Conduct or respond to a constructability review
- Apply sustainable design principles

KNOWLEDGE OF/SKILL IN

- 3-D modeling
- Adaptive reuse of buildings and/or materials
- Alternative energy systems and technologies
- Applied mathematics (e.g., algebra, geometry, trigonometry)
- Basic engineering principles
- Building design
- Building envelope
- Building Information Modeling (BIM) technology
- Building systems and their integration
- Characteristics and properties of construction materials
- Computer Aided Design and Drafting (CADD)
- Conflict resolution
- Constructability
- Construction details
- Construction sequencing
- Creativity and vision
- Critical thinking (e.g., analysis, synthesis, and evaluation of information)
- Design impact on human behavior
- Design principles
- Designing and delivering presentations

- Engineering load
- Freehand drawin
- Furnishings, fix
- Graphic comp
- esign decisions (e.g., cost, engineering, schedule)
- aterials and finishes
- onal skills (e.g., listening, diplomacy, responsiveness)
- anaging quality through best practices
- Manual drafting
- Natural and electric lighting (e.g., daylight, solar control, energy consumption)
- Oral and written communications
- Problem solving
- Product evaluation, selection, and availability
- Project scheduling (e.g., construction document setup, storyboarding, staffing projections)
- Site design
- Space planning
- Spatial visualization and modeling
- **Specifications**
- Sustainable design
- Team building, leadership, participation
- Technological advances and innovative building products
- Universal design (environments usable by everyone regardless of limitations)
- Vertical circulation





IDP SITEPS

DESIGN

CONSTRUCTION DOCUMENTS

Minimum Construction Documents Experience: 1,200 Hours

tent, complete, and understandable. DEFINITION: Includes the written and graphic instructions used for construction of the project. These documents must be accurate

TASKS

AT THE COMPLETION OF YOUR INTERNSHIP, YOU SHOULD BE ABLE TO:

- Prepare construction documents
- Coordinate construction documents (e.g., architectural, structural, mechanical, civil. electrical)
- Conduct quality control review of project documents
- Apply sustainable design principles

KNOWLEDGE OF/SKILL IN

- 3-D modeling
- Adaptive reuse of buildings and/or materials
- · Alternative energy systems and technologies
- Basic engineering principles
- Building design
- Building envelope
- Building Information Modeling (BIM) technology
- Building systems and their integration
- Characteristics and properties of construction materia
- Computer Aided Design and Drafting (CADD)
- Conflict resolution
- Constructability
- Construction details
- Construction sequencing
- Creativity and vision
- valuation of information) Critical thinking (e.g., analysis, synthesis, and
- Design impact on human behavior
- Design principles
- Designing and delivering presentations
- Engineering load calculations
- Freehand drawing and design sketching

- Furnishings, fixtures, a
- Graphic commun
- Hazardous materia
- desisions (e.g., cost, engineering, schedule)
- Indoor air qu
- kills (e.g., listening, diplomacy, responsiveness)
- Managing quality through best practices
- and electric lighting (e.g., daylight, solar control, energy consumption) Dral and written communications
- Problem solving
- Product evaluation, selection, and availability
- Project scheduling (e.g., construction document setup, storyboarding, staffing projections)
- Site design
- Space planning
- Spatial visualization and modeling
- Specifications
- Sustainable design
- Team building, leadership, participation
- Technological advances and innovative building products
- Vertical circulation

DESIGN

MATERIAL SELECTION AND SPECIFICATION

Minimum Material Selection and Specification Experience: 160 Hours

DEFINITION: The analysis and selection of building materials and systems for a project. The materials specified for a particular project communicate the requirements and quality expected during construction. Specifications are included in a project manual that is used during bidding and construction.

TASKS

AT THE COMPLETION OF YOUR INTERNSHIP. YOU SHOULD BE ABLE TO:

- Prepare specifications based on performance criteria
- Research, select, and specify materials

KNOWLEDGE OF/SKILL IN

- · Adaptive reuse of buildings and/or materials
- Alternative energy systems and technologies
- Basic engineering principles
- Building design
- Building envelope
- Building Information Modeling (BIM) technology
- · Building systems and their integration
- · Characteristics and properties of construction materials
- Constructability
- Construction details
- Construction sequencing
- Critical thinking (e.g., analysis, synthesis, and evaluation of information)
- Design principles
- Furnishings, fixtures, and equipment
- · Hazardous materials mitigation

- Implications of design decisions (e.g., cost, engineering, schedu
- Indoor air quality
- Interior materials and finishes
- Interpersonal skills (e.g., listening diplomacy, responsive
- Life safety
- Managing (practice
- Problem solv
- t evaluation, selection, and
- neduling (e.g., construction document setup, storyboarding, staffing projections)
- Site design
- **Specifications**
- Sustainable design
- Technological advances and innovative building products

IDP STEPS

· Vertical circulation

PROJECT MANAGEMENT

BIDDING AND CONTRACT NEGOTIATION

Minimum Bidding and Contract Negatiation Experience: 120 Hours

DEFINITION: Involves the establishment an administration of the bidding process, issued su stitutions, review of bidder qualifications, ance of addenda, evaluation of prope analysis of bids, and selection of

TASKS

OUR INTERNSHIP, YOU SHOULD BE ABLE TO: AT THE COMPLETION

- e in bidding/negotiating phase
- and material substitutions
- uments including addenda

GE OF/SKILL IN

- t resolution
- construction procurement (e.g., bidding, negotiating)
- Contracts (e.g., professional services and construction)
- Interpreting construction documents
- Oral and written communications
- Product and material substitutions
- Project delivery methods

PROJECT MANAGEMENT CONSTRUCTION ADMINISTRATION

Minimum Construction Administration Experience: 240 Hours

DEFINITION: Tasks carried out in the architect's office include facilitating project communication, maintaining project records, reviewing and certifying amounts due contractors, and preparing change orders.

TASKS

AT THE COMPLETION OF YOUR INTERNSHIP, YOU SHOULD BE ABLE TO:

- Respond to Requests for Information (RFI)
- Issue Architect's Supplemental Instructions (ASI)
- Process shop drawings and submittals
- Process Change Orders
- Review and certify contractor's application for payment
- Review material test reports
- Record changes to the contract documents
- Provide substantial and final completion services

KNOWLEDGE OF/SKILL IN

- Change order process
- Conflict resolution
- Construction conflict resolution
- Contractor application for payment
- Contracts (e.g., professional services and construction)
- Interpersonal skills (e.g., listening, diplomacy, responsiveness)
- Interpreting construction documents
- Managing quality through best practices
- Problem solving
- Product and material substitutions
- Project budget management
- Project closeout procedures

- Project records management
- Shop drawing review
- Site observ
- Team participat

PROJECT MANAGEMENT CONSTRUCTION PHASE: OBSERVATION

Minimum Construction Phase Observation Experience: 120 Hours

DEFINITION: Tasks carried out in the field in dude observing construction for conformance with drawings and specifications and eviewing and certifying amounts due to contractors.

TASKS

OUR INTERNSHIP, YOU SHOULD BE ABLE TO: AT THE COMPLE

- ommunicate status to owner and constructor
- ctability issues

GE OF/SKILL IN

- ructability
- onstruction procurement
- Contract negotiation
- Contracts (e.g., professional services and construction)
- Electronic communications (e.g., virtual offices, video-conferencing, web-based networking)
- Interpersonal skills (e.g., listening, diplomacy, responsiveness)
- Invoicing for services
- Oral and written communications
- Permit and approval processes
- Project budget management
- Project delivery methods
- Project records management
- Risk management (e.g., professional and general liability)
- Team building, leadership, participation
- Attend, conduct, and record meetings
- · Document project status and progress



PROJECT MANAGEMENT GENERAL PROJECT MANAGEMENT

Minimum General Project Management Experience: 240 Hours

DEFINITION: Includes planning, organizing, and staffing; budgeting and scheduling; leading and managing the project team; docume iting by project information; and monitoring quality assurance.

TASKS

AT THE COMPLETION OF YOUR INTERNSHIP, YOU SHOULD BE ABLE TO:

- Prepare and manage design contracts (owner/architect)
- Prepare and execute professional services contracts (architect/consultant)
- Attend, conduct, and record meetings throughout all phases
- Select, manage, and coordinate consultants
- · Partner with the owner's project delivery team
- Prepare and manage design team schedule and budget (consultant and staff costs)
- Obtain client authorization to proceed per contract phases
- Present at public hearings
- Document project status and progress
- Monitor project construction costs
- Prepare owner/contractor agreement
- Conduct post-occupancy evaluation
- Identify the project design team members and their required scop of rvices, roles, and responsibilities (e.g., architects, engineers, specialty consult vits)
- Identify the project delivery team's roles and responsibilities (vg. one architect contractor, program manager)
- Identify project delivery method

KNOWLEDGE OF/SKAL

- Construction processes t (e.g., bidding, negotiating)
- Contract nego lation 2, fees, scope, schedules)
- Contracts log., professional services and construction)
- Designing appropriations
- Electronic communications (e.g., virtual offices, video-conferencing, web-based retwooding)
- Reper onal skills (e.g., listening, diplomacy, responsiveness)
- nvolving for services
- d al an written communications
- ermit and approval processes
- Post-occupancy evaluations
- Project budget management
- Project delivery methods
- Project records management
- Project scheduling (e.g., construction document setup, storyboarding, staffing projections)
- Risk management (e.g., professional and general liability)
- Team building, leadership, participation



IDP TASKS AND KNOWLEDGE/SKILLS

PRACTICE MANAGEMENT **BUSINESS OPERATIONS**

Minimum Business Operations Experience: 80 Hours

DEFINITION: Involves allocation and administration of office resources to support the goals of the firm.

TASKS

AT THE COMPLETION OF YOUR INTERNSHIP, YOU SHOULD BE ABLE TO:

- Obtain and maintain professional and business licenses
- Manage project revenues and expenses
- Calculate hourly billing rates
- Negotiate and establish fees for basic and additional services and reimbursable expenses
- Invoice for services rendered and reimbursable expenses
- Develop and manage positive client relationships

AT THE COMPLETION OF YOUR INTERNSHIP, YOU SHOULD BE ABLE TO ACTIV PARTICIPATE IN THE FOLLOWING TASKS: ("Actively participate" is the expecta you will collaborate with your supervisor in learning how to perform the task.) **Business Operations**

- Maintain record management systems
- Develop and manage firm's strategic and business plans
- Develop firm's financial plan
- Develop, implement, and manage marketing and com
- is and licenses Obtain and update computer technology, including securi
- Investigate and use new digital technologies

Human Resources

- Develop and manage human resource, d operations
- and compensation reviews Conduct performance appraisal, ca evelopin
- Recruit, retain, and manage staff
- · Develop training and professional development plans, including IDP and continuing education requirements

Legal & Insurance

- Establish firm's legal structure
- Consult legal counsel
- Secure liability and other insurance

KNOWLEDGE OF/SKILL IN

Business Operations

- Business planning
- Contract negotiation (e.g., fees, scoe, schedules)
- Current software applications,
- Designing and delivering prese
- dal offices, video-conferencing, Electronic communicat web-based netw
- Entrepreneursh
- Ethics and int
- Financial mar
- nent (e.g., hardware and software maintenance. Inform
- kills (e.g., listening, diplomacy, responsiveness)
- g for services nvoici
- id ethical issues pertaining to contracts
- and ethical issues pertaining to practice (e.g., liens, taxation, licensure) Managing quality through best practices
- Marketing and communications
- Oral and written communications
- Project budget management
- Recognized ethical standards of the profession
- Reguests for Qualifications (RFQ) and Requests for Proposal (RFP)
- Risk management (e.g., professional and general liability)
- Strategic planning
- Team building, leadership, participation

Human Resources

- Human resources management
- IDP mentoring and supervising
- Oral and written communications
- Managing quality through best practices
- Interpersonal skills (e.g., listening, diplomacy, responsiveness)
- Team building, leadership, participation
- Mentoring and teaching others
- Personal time management
- Ethics and integrity
- Supervising



IDP TASKS AND KNOWLEDGE/SKILLS

PRACTICE MANAGEMENT LEADERSHIP AND SERVICE

Minimum Leadership and Service Experience: 80 Hours

(Maximum Allowed: 320 hours)

DEFINITION: These tasks will increase your understanding of the people and forces that shape society, as well as augment your professional knowledge and leadership skills. Interns will find that voluntary participation in professional and community activities enhances their professional development. Community service does not have to be limited to architecture-related activities for you to receive these benefits.

TASKS

AT THE COMPLETION OF YOUR INTERNSHIP, YOU SHOULD BE ABLE TO:

- Develop leadership skills to enable successful practice
- Identify and articulate leadership traits required to maintain a successful and healthy office environment in an architecture firm
- Contribute your talents in a community-based organization to improve the quality of life

KNOWLEDGE OF/SKILL IN

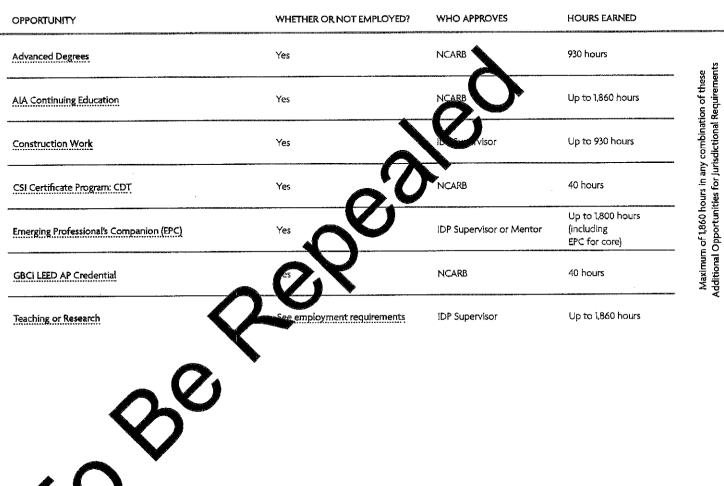
- Community leadership/civic involvement
- Creativity and vision
- Entrepreneurship
- Ethics and integrity
- Interpersonal skills (e.g., listening, diplomacy, responsiveness
- Managing quality through best practices
- Mentoring teaching others
- Personal time management
- Service to the profession (e.g., AIA, ACA)
- Supervising
- Team building, leadership, participation





Some jurisdictions may require documentation of additional hours to meet their experience requirement. NCARB recommends that you submit all experience until you have satisfied your jurisdiction's requirement. You can review your jurisdiction's licensing requirements on our website.

The opportunities listed here do not qualify for the IDP's required hours or any specific experience area. However, you can use these opportunities to meet additional experience requirements in your jurisdiction. Completion of these opportunities will be added to your total hours.



Advanced Degree

Interns may earn 930 additional hours for earning an advanced degree in architecture after earning a professional degree in architecture from a program accredited by the NAAB or CACB. This opportunity is available for one degree only.

Interns may earn IDP credit for advanced degrees in architecture that meet the following criteria:

- The advanced degree must be conferred after the first professional degree (dual degrees do not qualify)
- The conferring institution must have a college/ school of architecture/design that has a NAAB/ CACB-accredited program.
- · The advanced degree must be conferred within the college/school of architecture/design.
- The advanced degree must be documented as related to the IDP experience areas and certified by the institution as directly related to the practice of architecture.

NCARB publishes a list of acceptable degrees on its website. Programs identified by NAAB as "post-professional" degrees are automatically included on the list. Oualifying advanced degrees are submitted directly to NCARB by the school in order to be on the list.

The advanced degree must be on the list at the time the degree is conferred. For a list of degrees currently recognized by NCARB as qualifying advanced degree please check our website 2.

REPORTING ADVANCED DEGREE

- Download and mail the transcr and any fee to your school(s)
- Each transcript must be v accept of-NCARB by the school. ficial transcrip
- sting an official transcript. to report your advanced degree you are require through the only reporting system in your
- will secrequired to upload a copy of your
- RB will not be able to approve your advanced ee until after the official transcript from your ool has been received.
- Experience must be submitted in compliance with the reporting requirement.

AIA Continuing Education

Interns, whether or not employed in a qualified experience setting, may earn additional hours by completing AIA-approved continuing education resources and proported continuing education is not eligible

A learning unit earns one IDP hour.

pformation regarding the American Institute of Architects (AIA) continuing education programs is available at www.aia.org/education d.

REPORTING AIA CONTINUING EDUCATION

- If you are not an AIAS or AIA Associate member, you may obtain a temporary AIA customer number by completing the webform at www.aia.org Contact the AIA at emergingprofessionals® aia.org with any additional questions.
- Associate members of the AIA may use their associate number to report continuing education.
- You must have a copy of your AIA transcript documenting completion of AIA continuing education. Your AIA transcript is available at www.aia.org/education 년.
- Once reported, AIA continuing education is reviewed and approved by NCARB.
- Experience must be submitted in compliance with the reporting requirement.

NCARB'S monographs and mini-monographs 2

NCARB monographs are written by experts in their fields and explore topics relevant to architectural practice. NCARB monographs may be completed by architects to satisfy their continuing education requirements or by interns for IDP credit. Interns completing NCARB monographs for IDP experience hours will not be eligible to repeat the monograph for continuing education credit. NCARB monographs are available at www.ncarb.org. Interns, whether or not employed, may earn additional hours by completing NCARB monographs and mini-mono-

graphs. Best of all, they're FREE for NCARB Certificate holders and active intern Record holders! Completion of the monographs must be documented on an AIA transcript, and reported through the online reporting system as AIA continuing education.

Construction Work

Interns may earn up to 930 additional hours for construction work performed in either of two scenarios:

- 1. Paid position meeting the IDP employment requirement.
- 2. Volunteer service at a nonprofit organization.

GENERAL EMPLOYMENT SCENARIOS

Qualifying construction activities include "hands-on" experience working for a variety of organizations including but not limited to:

- General contractor
- Subcontractor
- Fabrication shop
- Materials supplier
- Manufacturers (doors, windows, etc.)
- Developer/development corporation
- School district or higher education physical plan or facilities department
- Facilities department for a private corporation
- Military construction battalion (e.g. Navy Seabees)
- Disaster relief efforts
- · Nonprofits (e.g. Habitat for Humanity, Community Development Corporation, Youth Corps, religious/ multi-denominational development corporations, neighborhood housing services)

TYPES OF CONSTRUCTION WORK

Qualifying construction activities include "hands-on" experience working in a variety of scenarios including but not limited to:

- Building layout
- Framing
- Roofing
- Concrete and masonry
- Painting and finishing
- Drywall and plastering
- Flooring
- Tile setting
- Wiring and equipment installs
- Ductwork mechanical eq
- Plumbing and fixture in
- Site clearing
- Backhoe o

UCTION WORK APPROVAL OF CONST

certifying Construction Work experience The individua Supervisor who maintains direct supermust be ern and is experienced in the activity ormed (e.g. foreman, project manager, etc.).

IG CONSTRUCTION WORK

IDP STEPS

Experience must be submitted in compliance with the reporting requirement.

CSi Certificate Program: CDT

Interns, whether or not employed in a qualified experience setting, may earn additional hours for completing the following CSI certificate program:

ified construction Documents Technologist ours for passing the CDT certificate program.

ation regarding the Construction Specifications nstitute is available at www.csinet.org 년.

REPORTING CSI CERTIFICATION

- You must upload the CSI certificate documenting completion of the program
- Once reported, the CSI Certification is reviewed and approved by NCARB.
- Experience must be submitted in compliance with the reporting requirement.



The Emerging Professional's Companion (EPC)

Interns, whether or not employed in a qualified experience setting, can earn additional hours through completion of activities in the Emerging Professional's Companion (EPC).

Interns can complete EPC activities for IDP credit under the supervision of either their IDP supervisor or mentor.

The EPC. located at www.epcompanion. one d. is an IDP training enrichment resource. The EPC provides free web-based training opportunities outside of the studio environment.

- The EPC chapters are aligned with the IDP experience areas.
- Each chapter includes activities that are identified as qualifying for either core or elective credit.
- · Each activity is worth eight hours.
- Additional activities are not applied to any specific experience area.

WORK PRODUCT

It is required that interns retain copies of all documentation related to EPC activities completed for IDP credit for a period of at least three years beyond the date the experience is approved by their IDP supervisor or mentor.

REPORTING EPC

- If you are not an AlAS or AlA Associate member, you may obtain a temporary AIA customer number by completing the webform at www. aia.org/FreeTranscriptsForInterns 2. Contact the AIA at emergingprofessionals@aia.org with any additional auestions.
- Associate members of the use their associate number to continuing education.
- dewed and EPC activities must be ervisor or approved by your I mentor.
- bmitted e reporting in complia requireme

GBC! LEED AP Credential

Interns, whether or not employed in a qualified experience setting, may earn 40 additional hours by obtaining the GBCI LEED AP credential

- Obtaining the GBCI LEED AP tial with or without spec qualifies for IDP ci
- Obtaining the GBCI Li sociate credent for IDP credit.
- eive IDP credit D AP credential.

arding the Green Build-Institute (GBCI) LEED AP ailable at

REPORTING GROULEED AP CREDENTIAL

- You must have the official GBCI LEED AP certificate or a passing score report confirming the credential.
- Once reported, the GBCI LEED AP Credential is reviewed and approved by NCARB.
- Experience must be submitted in compliance with the reporting requirement based on the date the credential was earned.

Teaching or Research

Teaching or research in a NAAB- or CACBaccredited program under the direct supervision of a person experienced in the ctivity.

REPORTING TEACHING OR RESEARCH

Experience must be submitted in compliance with the reporting requirements.



IDP SUPERVISORS

Contents for Supervisors

- Experience Settings
- Supervision Requirements
- **Employment Requirements**
- **Experience Categories and Areas**
- Tasks
- **Eligibility Requirements**
- Reporting Requirements

Being an IDP Supervisor

IDP supervisors play a vital role in the profession. Completion of the IDP is an essential component of the licensure process. As interns earn the experience required to complete the IDP, all the experience must be verified.

As an IDP supervisor you will be required to have direct supervision over the work performed, foster a professional relationship that is grounded in a direct professional association, and verify your intern's experience.

IDP Supervisors:

- Supervise the intern on a daily basis
- Have control over the work performed
- Provide reasonable opportunities for the intern to gain IDP experi
- Regularly assess the quality of the intern's work
- · Periodically certify the intern's experience reports

Being a Mentor

may also serve as a men-As a registered architect in a U.S. or Canadian 📺 isdi earned through suppletor. There are opportunities for mentors to mental experience.

How Can Becoming an IDP Supervisor Benefit Your Firm?

- You will benefit the overallenorale of the firm when interns understand their firm supports them becausing licensed.
- You will contribute to the uture access of your firm. What interns learn from you now will establish your siccess as a team later.
- You continue the hotori tradition in which the architect/apprentice actor in the development of the profession. relationship w
- vary—for the training you once received as an intern.
- eaders who will drive the future of your practice and

nal Resources are Available for IDP Supervisors?

- NCARB website has information specific to IDP Supervisors here 🗹 .
- in the IDP Supervisors Group on Linkedin!
- Learn about the Architect Licensing Advisors Community. Consider becoming an Architect Licensing Advisor at your firm.



IDP SUPERVISORS

Experience Settings

- Interns earn experience in experience settings.
- As an IDP supervisor, you must understand what experience setting you are in.
- Your experience setting is defined by: the type of organization, the work performed, and your professional credentials.
- NCARB recognizes three experience settings: A: Practice of Architecture O: Other Work Settings S: Supplemental Experience
- For more information, refer to experience settings.

Supervision Requirements

- In most experience settings you must be a registered architect to be an IDP supervisor.
- In certain settings, a professional from another discipline may act as an IDP supervisor.
- As an IDP supervisor, you must understand the requirements of direct supervision.
- For more information refer to supervision requirements.

Employment Requirements

- To earn experience in most settings, interns must be employed by the organization where the world is performed.
- For more information, refer to emplo requirements.

Experience Areas

- Interns earn IDP experience by earning hours in the experience areas.
- Interns must earn 3.740 hours to complete the IDP
- The hours are earned in the 17 experience categories.
- Some jurisdictions may have additional experier requirements. Therefore, interns should report al qualifying hours to help facilitate reciprocity,
- For more information, refer to experience call ries and areas.

Tasks

- The requirements for the IDP to practice tasks and knowledge/s architecture ind
- re derived from The tasks an schitecture 🗗 and are the Practic ent practice. aligned with a
- Upon completion of the IDP, an intern should be mplete the tasks associated with each
- formation refer to tasks.

Requirements

You can earn IDP experience once you have successfully graduated from high school or an established equivalent.

Reporting Requirements

ONLINE REPORTING

- Interns must report experience through the online orting system or My IDP mobile app.
- s an OP supervisor, you will review and approve sperience through the online system.
- or more information on how to use the online porting system refer to the NCARB website 2.

SIMELY REPORTING

- To earn full credit for experience, interns must submit all experience within eight months. Experience reported beyond this period and up to five years after the date of the experience will be accepted at a reduced value of 50 percent.
- As an IDP supervisor, you are encouraged to review experience in a timely manner; however, it is the obligation of the intern to meet the reporting requirements.
- For more information refer to the reporting requirements.



Internship in Architecture Program (IAR) Manual

Canadian Architectural Licensing Authorities (CALA)
CALA: Third Edition, January 2012

The Intern Architect Program in British Columbia

The Intern Architect Program in Alberta

The Intern Architect Program in Northwest Territories

The Intern Architect Program in Saskatchewan

The Intern Program in Manitoba

The Intern Architect Program in Ontario

The Programme de stage en architecture in Québec

The Intern Architect Program in New Branswick

The Intern Architect Program in Nova Scotia

The Intern Architect Program in Prince Edward Island

The Intern Architect Program in Newfoundland & Labrador

This document has been endorsed by the following regulators that form the Canadian Architectural Licensing Authorities (CALA):

Architectural Institute of British Columbia (ABC)

Alberta Association of Architects (AAA)

Northwest Territories Association of Architects (NWTAA)

Saskatchewan Association of Architects (SAA)

Manitoba Association of Architects (MAA)

Ontario Association of Architects (OAA)

Ordre des architectes du Québec (OAQ)

Architects' Association of New Brunswick/Association des Architectes du Nouveau-Brunswick (AANB)

Nova Scotla Association of Architects (NSAA)

Architects Association of Prince Edward Island (AAPEI)

Architects Licensing Board of Newfoundland & Labrador (ALBNL)

Inquiries should be directed to:

CALA jurisdictions (Refer to Appendix D)

This manual is current as of January 1, 2012. The CALA jurisdictions have statutory obligations to set and maintain standards of education, experience, and examination for entry to the profession of architecture. These standards may change or require clarification or amendment over time. You must check with your jurisdiction (or intended jurisdiction) for any changes that may have affected the content of this Manual.

In the event of a conflict between this Manual and the legislation (Architects Act, Regulation, By-Laws and/or Rules) of a CALA jurisdiction, the CALA jurisdiction's legislation shall govern.

Table Of Contents


1 The	Process
1.	Architectural Registration/Licensure and the IAP
1.3	
1	Getting Started
	Changing a Mentor
	· Role of CALA Jurisdictions
1.	3 Changing Employment 8
1.	
1.	•
1.	
1,	7 Transfers from/to Other CALA Jurisdictions
2. The	Canadian Experience Standard: Architectural Experience Requirements
2.	Documentation
2.	
	ndlan Experience Record Book (CERB)
	1 Submission for Review
	2 Late Submission of Architectural Experience
	3 Instructions for Completion of the CERR

Final Control of the Control of the

Appendices.

A: Architectural Experience Area Description and Required Activities Page
Category A: Design and Construction Documents
1. Programming
2. Site Analysis
3. Schematic Design
4. Engineering Systems Coordination
5. Building Cost Analysis
6. Code Research
7. Design Development
8. Construction Documents
9. Specifications and Materials Research
10. Document Checking and Coordination
Category B: Construction Administration
11. Bidding and Contract Negotiation
12. Construction Phase - Office
13. Construction Phase - Site
Category C: Management
14. Project Management
15. Office Management
B: Specific CALA Jurisdiction Requirements
C: Instructions for Completion of the Canadian Experience Record Book (CERB)
D: CALA Jurisdictions and National Architectural Organizations
E: Sample Forms and Letters
Confirmation of Employment Confirmation of Mentor
F: Cauadian Experience Record Book (CERB): Summary Form

1. The Process



1. The Process

The Internship in Architecture Program (IAP) has been established by the Canadian Architectural Licensing Authorities (CALA) to continue to maintain a program of architectural registration/licensing in Canada that is both meaningful and effective. The IAP is also intended as a catalyst for improving the profession, by increasing effective communication between Architects and prospective members of the profession. To become registered/licensed in Canada, a person must demonstrate competency and qualifications to provide architectural services to the public.

Interns must remain in the IAP while experience is being gained and recorded and while examinations are being written to derive maximum benefit from the program.

Note: Credit will be granted only for experience gained while enrolled as an Intern in the IAP.

The objectives of the IAP are:

- To define and document areas of architectural practice in which professional knowledge and skills must be gained in a structured, supervised and mentored environment;
- To provide a uniform system for documentation and periodic assessment of internship activities;
- 3. To provide feedback and guidance to the Intern;
- 4. To involve the members of the profession in the development and training of future members.

Note: For the purposes of the IAP the term 'Intern' will be used to mean, Intern Architect, Intern in Manitoba or Stagiaire en architecture in Québec.

1.1 Architectural Registration/Licensure and the IAP

Regulation of the profession of architecture, including setting standards for education, experience and examinations needed for the registration/licensing of Architects, is the responsibility of each CALA jurisdiction. In all ten provinces, and one territory, self-regulating associations have been established by provincial/territorial government legislation to govern the profession of architecture and to establish registration/licensing requirements.

There is general agreement among CALA jurisdictions on the standards for admission to the architectural profession in Canada. CALA has adopted Common Admission Standards regarding Education, Architectural Experience and Examination. Such standards facilitate reciprocal registration/ licensing across Canada under a reciprocity agreement entered into by CALA jurisdictions. These standards include:

- Established education requirements for admission as an.
 Intern
- Pre-registration/licensing architectural experience requirements
- Architectural registration/licensing examination requirements.

Education Requirements

The CALA jurisdictions have established common education standards as detailed in the Canadian Architectural Certification Board (CACB) Conditions for Accreditation for professional degree programs in architecture and in the Conditions and Procedures for the Certification of Educational Qualifications (Canadian education standard). The accreditation of professional programs in architecture and the certification of education qualifications of architecture graduates are conducted under the auspices of the CACB in accordance with the standards set by the CALA jurisdictions. If you require further information, contact the CACB. (Refer to Appendix D)

Experience Requirements

Although there is general agreement on the Canadian Architectural Experience Standard by CALA, the specific requirements in each jurisdiction may vary slightly. (Refer to Appendix B for requirements unique to your CALA jurisdiction.) CALA requires a minimum of 3720 hours (2)

years) of recorded architectural experience which must be gained in the specified areas of architectural practice while under the personal supervision and direction of an Architect licensed by a CALA or reciprocal jurisdiction. For International experience refer to Section 2.2.

Examination Requirements

CALA requires Interns to pass either the Examination for Architects in Canada (ExAC) or the United States' National Council of Architectural Registration Boards (NCARB) Architect Registration Examination (ARE) to satisfy its examination requirement.

For information on the contents of the ExAC, eligibility and scheduling procedures, visit www.exac.ca.

For information on the contents of the ARE, eligibility and scheduling procedures, visit www.nearb.org and click on the ARE tab.

Note: Interns should refer to Appendix B to ensure they are familiar with rules in each CALA jurisdiction in relation to acceptance of the EXAC and or ARE.

Additional Requirements

Some CALA jurisdictions may have additional requirements before registration/licensing, such as courses, oral examination, interviews, etc. Refer to Appendix B for those requirements unique to your jurisdiction or contact the CALA jurisdiction directly. (Refer to Appendix D)

1.2 Getting Started

Application Procedures

Each jurisdiction has its own application process and documents. Prospective Interns are encouraged to contact their CALA jurisdiction for specific application details. The process is generally initiated by contacting the CALA jurisdiction of residence to obtain information on registration/licensing. To apply, a candidate must, at minimum, submit the following:

- CACB certificate · for all architecture graduates
- Completed Application to become an Intern
- · Required fees.

Upon receipt of the jurisdictional required application information, the applicant is notified of acceptance into the IAP and advised that the IAP Manual and other relevant information and documents are available electronically on the CALA jurisdiction's Website.

Note: Employment is not required to be appointed/ enrolled in the IAP.

Supervising Architect, Mentor, CALA Jurisdiction

The architectural profession has a responsibility to help Interns prepare themselves for architectural practice. One of the ways this is fulfilled is through the roles expected of the Supervising Architect and the Mentor.

Both the Supervising Architect and the Mentor are expected to fulfill certain responsibilities to the Intern within their respective roles. Contact your CALA jurisdiction for documentation you can share with your Supervising Architect and Mentor so they may familiarize themselves with their role and responsibility.

Role of Supervising Architect

The Supervising Architect plays a crucial role in the Intern's career, not only by providing encouragement, direction and constructive advice, but also by facilitating the transition between architectural education and practice and providing the practical architectural experience required for registration/licensure.

The Supervising Architect is the Architect within the architectural practice or place of employment who personally supervises and directs the Intern on a daily basis. This Architect must be registered/licensed in the jurisdiction in which the Intern is gaining the experience. He/she must be able to assess the quality of work performed and regularly certify the Intern's documented architectural experience prior to submission of each section of the Canadian Experience Record Book (CERB) to the CALA jurisdiction.

The Supervising Architect must be familiar with the IAP's objectives and experience requirements, and its documentation processes.

Role of Mentor

The retention of a Mentor is integral to the process, and is required by your CALA jurisdiction, with the exception of the OAQ. (Refer to Appendix B)

The Mentor is an Architect or a retired Architect who is not employed at the Intern's place of employment and who acts as an independent guide/advocate for the Intern. (Refer to Appendix B) The Intern meets the Mentor for regular reviews of experience progress, discussion of career objectives and broader issues related to the profession.

At an absolute minimum, the Mentor must meet with the Intern prior to the submission of each section of the CERB, when the Intern has accumulated 900 · 1000 hours (approximately 6 months) of architectural experience, or at each change of employment. This minimum is not ideal, however, and will not help the Intern to obtain the most benefit from the internship process. Regular contact between submissions will offer the greatest opportunity for the Mentor to assist the Intern and exert a positive influence on his/her development as an Architect.

Selecting a Mentor

Interns should select a Mentor who is willing to commit to their professional growth. The Intern-Mentor relationship personifies the architectural profession's historic mentoring system. Mentors are expected to be knowledgeable about the IAP's objectives and experience requirements.

The Intern may select a Mentor by asking the following for a recommendation:

- · A personal acquaintance
- · An employer, previous employer, or fellow Intern
- The CALA jurisdiction.

Changing a Mentor

A Mentor should be maintained throughout the Program; however, during the course of the architectural experience period, there may be a need to change your Mentor and select a new Mentor. If there is a change the following procedures apply:

- Identify the new Mentor to the CALA jurisdiction
- Have the new Mentor provide a Letter of Confirmation to the CALA jurisdiction. (Refer to Appendix E - Sample Forms and Letters.)

Role of CALA Jurisdictions

The CALA jurisdictions play an important role in the internship process by ensuring that Interns are informed of all the requirements they need to fulfill, by guiding them through each step of the process and certifying work experience and other internship requirements. The CALA jurisdictions:

- Admit qualified individuals to Intern status
- Provide advice to Intens on registration/licensing procedures
- Review the Canadian Experience Record Book (CERB) every 900-1000 hours, for acceptance and provide Interns with comments and constructive advice
- Process Interns' eligibility to take either examination, the ExAC or the ARE
- · Transmit examination results to Interns
- Provide supplementary education or oral interview (where applicable)
- Issue a registration/licence.

1.3 Changing Employment

During the architectural experience period, personal circumstances or external factors can result in changes in employment. As an Intern, you must notify your CALA jurisdiction if there is a change of employment. The following procedures generally apply:

- Inform your jurisdiction of your new place of employment
- Identify your new Supervising Architect
- Have the new Supervising Architect provide a Letter of Confirmation to your jurisdiction (Refer to Appendix E - Sample Forms and Letters)
- Complete the section of the CERB to be certified by the previous Supervising Architect and submit to your jurisdiction
- Begin a new CBRB section with the new place of employment.

1.4 Multiple, Concurrent or Part-time Employment

If engaged as an independent contractor, or employed on a part-time basis by one or more than one employer during the same period, you will be considered an employee in each of these circumstances (for the purpose of the IAP only) and will be required to complete a separate CERB section for each employment situation.

Note: It is the Intern's responsibility to verify with the CALA jurisdiction whether experience gained as an independent contractor or on a part-time basis is acceptable. Pre-approval is generally required. (Refer to Appendix B)

1.5 Architecture Cauada Syllabus/RAIC Syllabus

It may be possible to enroll in the Internship in Architecture Program while enrolled in the Architecture Canada/RAIC Syllabus Program.

To determine whether your CALA jurisdiction allows for recording of work experience while enrolled as a syllabus student and the terms and conditions for recording such experience, please refer to Appendix B.

For most CALA jurisdictions a maximum of 940 hours of work experience may be approved while in Part 2 of the Syllabus Program.

1.6 Annual Fees and Charges

The fees and charges associated with the registration/licensing process are established annually be each CALA jurisdiction. For information contact the CALA jurisdiction. (Refer to Appendix D for relevant contact information.)

1.7 Transfers from/to Other CALA Jurisdictions

Documentation

Interns transferring from/to another CALA jurisdiction must have all documentation signed off prior to leaving the (exiting) jurisdiction and must contact the new CALA jurisdiction (receiving) for the relevant application forms and any additional requirements specific to that receiving jurisdiction (Refer to Appendix D)


Architectural Experience


Interns transferring from/to another CALA jurisdiction will not lose any period of previously accepted architectural experience appropriately documented in the CERB, except as may be referenced in Appendix B.

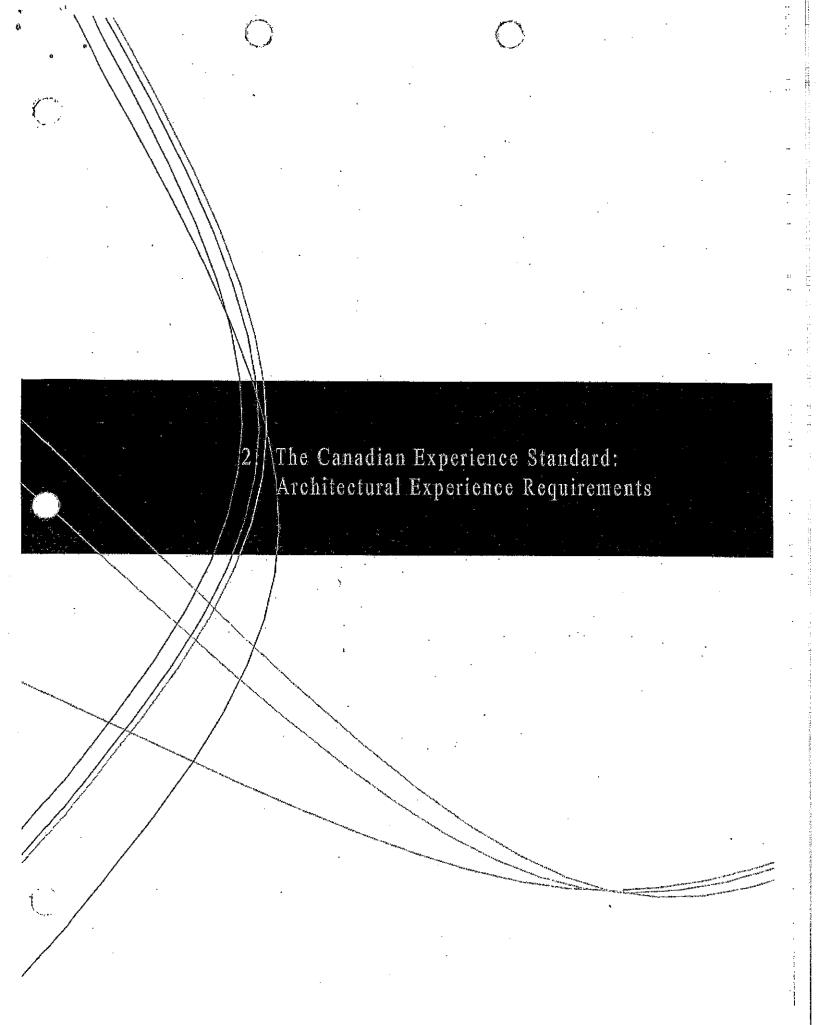
Examination*

CALA jurisdictions continue to accept ExAC results or ARE results for applicants from other jurisdictions.

Note: * Refer to Section 1.1 Examination Requirements and to Appendix B.







2. The Canadian Experience Standard: Architectural Experience Requirements

The fundamental purpose of the pre-registration/licensiting employment period is to ensure that the Intern is provided with sufficient 'hands-on' architectural experience to meet the standards of practical skill and level of competence required to engage in the practice of architecture in Canada.

It is the responsibility of the Intern, before accepting architectural employment, to ascertain that the employment will provide the required scope of architectural experience. (Refer to Section 2.2) There may be variations regarding the acceptability of experience in each CALA jurisdiction. (Refer to Appendix B)

2.1 Documentation

The Intern must maintain a record of architectural experience while enrolled in the IAP. All experience must be recorded in the Canadian Experience Record Book (CERB). (Refer to Appendix F) Experience will be reviewed and evaluated by the CALA jurisdiction at the end of each 900 – 1000 hours of architectural experience or at change of employment. Each Intern will be provided with a record of the review at the end of each review period. (Refer to Section 3.3)

Note: Credit will be granted only for experience gained while enrolled as an Intern in the IAP.

2.2 Architectural Experience

Minimum

The CALA jurisdictions require that Interns gain a minimum of 3720 hours of architectural experience recorded in the CERB which is used to chart progress. This experience must be gained under the personal supervision and direction of a Registered/Licensed Architect, approved by your CALA jurisdiction, in either an architectural practice or other eligible architectural employment situation. (Refer to Section 2.3)

Required

Category A - Design and Construction Documents

(*May occur during multiple phases of a project)

- 1. Programming
- 2. Site Analysis
- Schematic Design
- 4. Engineering Systems Coordination*
- 5. Building Cost Analysis*
- Code Research*
- 7. Design Development
- 8. Construction Documents
- 9. Specifications and Materials Research*
- 10. Document Checking and Coordination*

Category B -- Construction Administration

- 11. Bidding and Contract Negotiation
- 12. Construction Phase Office
- 13. Construction Phase Site

Category C-Management

- 14. Project Management
- 15. Office Management

The experience area descriptions and required activities are described in detail in Appendix A.

Note: An Intern enrolled in the Intern Development Program (IDP) in a state or territory of the United States of America (USA) where IDP is mandatory may apply to have that architectural experience credited.

Fulfillment

The Intern must demonstrate competence in each category, not merely document that certain amounts of time have been spent working in various areas. Upon completion of 3720 hours of documented and accepted architectural experience within the required categories and experience areas, the Intern will be advised in writing whether the architectural experience requirement has been fulfilled.

Once the required architectural experience in an area of practice is accepted, it will not have to be repeated, subject to the individual CALA jurisdiction requirements. (Refer to Section 1.7 Transfers and to Appendix B)

Variety

The Intern's architectural experience must satisfy the required hours stated under categories A, B and C, which constitute

the core areas of architectural practice. An Intern's experience must include a variety of occupancies (minimum of 2), project types, complexities and sizes. (Refer to Appendix B) Non-compliance with the requirement to gain experience for a 'variety of projects' will be considered by the CALA jurisdiction only in exceptional circumstances.

Local Knowledge/Currency

CALA jurisdictions may require the Intern to demonstrate knowledge of local conditions of architectural practice as a requirement for registration/licensure. (Refer to Appendix B)

International

Any International architectural experience (outside Canada and the USA) gained by an individual while NOT in the IAP or IDP will be subject to interview or further review by the CALA jurisdiction. (Refer to Appendix B)

All International architectural experience gained must be under the personal supervision and direction of an Architect. Proof of the Supervising Architect's registration/licensing status in the jurisdiction where the work experience is gained. Where registration/licensing of architects is not a requirement this may be reviewed on a case-by-case basis by the CALA jurisdiction to which the Intern is reporting. The Supervising Architect in these instances must hold a valid architectural registration/licence in another jurisdiction. The Intern may be required to provide official documentation confirming the status of the Supervising Architect. (Refer to Appendix B)

Overtime

To recognize overtime architectural experience, the 3720 hours can be completed in a minimum of 1½ calendar years. However, the IAP is a minimum two (2) year program. No maximum time has been established within which all the architectural experience must be completed. (Refer to Appendix B)

Observer or Parallel Documents

It is recognized that the Intern may not always be able to complete some areas of architectural experience directly, but may, for certain activities, participate as an observer. For example, it may be impractical in some instances for the Intern to represent the office at a site meeting and subsequently write the follow-up report.

However, it may be practical for the Intern to accompany the qualified person often enough to know what would be expected and prepare a follow-up report for review by the Supervising Architect. The Supervising Architect must indicate in his/her comments in the CERB to the CALA jurisdiction where the use of parallel documents or participation as an observer has occurred.

Credit for experience as an observer or by completing parallel documents may be granted by the CALA jurisdiction only under exceptional circumstances, Contact the CALA jurisdiction for clarification.


Note: It is recommended and is the Intern's responsibility to verify with his/her CALA jurisdiction whether architectural expertence gained as an observer or by completing parallel documents will be accepted. (Refer to Appendix B)

2.3 Eligible Architectural Employment Situations

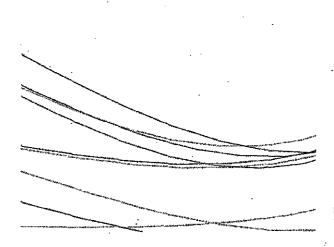
Architectural employment may be acceptable if it is gained and pre-approved by your CALA jurisdiction:

- a) In the employ of an architectural practice in Canada, USA or in an international location, and certified by a Registered/Licensed Architect in the jurisdiction where the experience is being gained and is approved by your CALA jurisdiction, and who is employed by the same entity and who personally supervised and directed the architectural experience. (Refer to Appendix B)
- b) In the employ of a government agency, crown corporation, institution, bank, engineering office, developer or corporation having a department or office that deals primarily with architectural design and construction as an 'owner' and is certified by an Architect who is employed in the same entity and who personally supervised and directed the architectural experience. (Refer to Appendix B)

Note: Architectural experience gained outside Canada or the USA while under the personal supervision and direction of an Architect may be subject to pre-approval, interview or further review by the CALA jurisdiction. (Refer to Appendix B)



3. Canadian Experience Record Book (CERB)



3. Canadian Experience Record Book (CERB)

The purpose of the CERB is to provide the Intern with a tool to record the architectural experience, and to enable the CALA jurisdiction to verify and to assess the nature and breadth of this experience. The Intern is responsible for maintaining a record of architectural experience in the CERB. This record has several functions. For the Intern, it identifies areas where architectural experience is being gained and areas where deficiencies exist. The Intern can also use the CERB as a tool in discussions with the employer to ensure he/she is getting suitable work experience in each of the required categories. For the Supervising Architect, it is an assessment and personnel management tool. The emphasis in the IAP is to promote Intern/Supervising Architect/Mentor dialogue.

Note: Credit will be granted only for experience gained while enrolled as an Intern in the IAP or with a reciprocal jurisdiction.

3.1 Submission for Review

All architectural experience must be recorded in the CERB and signed by the Supervising Architect and Mentor. Interns are required to submit the CERB to the CALA jurisdiction for review upon completion of 900 - 1000 hours of architectural experience and/or at change of employment. Late submission will be considered as described in Section 3.2.

3.2 Late Submission of Architectural Experience

All architectural experience submitted for late submission review and assessment must be recorded in the CERB and signed by the Supervising Architect and Mentor. Architectural experience gained as an Intern in the IAP and submitted in excess of 12 months from the date of the last entry will be subject to special review and assessment by the CALA jurisdiction and the Intern may be subject to additional fees and an interview. Late submission of architectural experience may not be accepted by some CALA jurisdictions. (Refer to Appendix B)

3.3 Instructions for Completion of the CERB

(Refer to Appendix C for specific instructions.)

When 900—1000 hours of architectural experience have been completed or at each change of employment, you must submit your signed dated and certified CERB.

Have the Supervising Architect:

- Complete the Comments and Declaration portion
- Sign and date the CERB

Have the Mentor:

- · Complete the Mentor Deciaration portion
- Sign and date it.

In summary, the Intern should do the following:

- Submit the CERB section to the CALA jurisdiction within 8 weeks of the date of the last entry
- Interns must retain copies of their submission

The CALA jurisdiction will provide a summary or approve a summary of the total hours approved to date on a Periodic Assessment Form and may make comments or suggestions it believes will benefit the Intern. These comments should serve to reinforce the advice already given to the Intern by the Supervising Architect and Mentor. (Refer to Appendix B)

Appendix A Architectural Experience Area Description and Required Activities

Appendix A Architectural Experience Area Description and Required Activities

An Intern must acquire 3720 hours to satisfy the IAP's architectural experience requirements. The following chart lists the required architectural experience categories and activities and the required hours for each.

Category	A: Design and Construction Documents	Min. Hours Required	
1.	Programming	80	1
2.	Site Analysis	80)
. 3.	Schematic Design	120)
. 4.	Engineering Systems Coordination*	120)
5 .	Building Cost Analysis*		
6.	Code Research*		
7.	Design Development	320)
8.	Construction Documents	1080) .
9.	Specifications and Materials Research*		
10.	Document Checking and Coordination*		
	May occur in multiple phases of a project	Min. Hours	2200
	and community plants of the community of	Total Hours Required	**2800
**This total	includes the 2200 minimum hours required, plus 600 additional hours that	must be gained in any of the asperlence	areas I-10.
Category	B: Construction Administration		
11.	Bidding and Contract Negotiation)
12.	Construction Phase - Office		
13.	Construction Phase - Site	120)
		Min. Hours	320
		Total Hours Required	**560
**This total	includes the 320 minimum hours required, plus 240 additional hours that m	ust be gained in any of the experience ar	eas 11-13
Category	C: Management		
14.	Project Management		
15.	Office Management)
		Min. Hours	200
		Total Hours Required	**280
**This total	belieles the 200 minimum hours required, plus 80 additional hours that mu	st be gained in any of the experience are	as 14-15
Tota	l Hours Required in Categories A, B, C	3640).
	aining Additional Hours (may be gained in any experie		
Т ОТ	AL ARCHITECTURAL EXPERIENCE HOURS REQUIRED	[***[**]**]***************************	3720
101	THE TRANSPORTED AND THE PROPERTY OF THE VALUE AND THE VALU		

Category A: Design and Construction Documents

1. Programming

Programming is the process of understanding and setting forth in writing the client's requirements for a given project. Steps in this process include: establishing goals, considering a budget, collecting, organizing and analyzing data, identifying and developing concepts, and determining particular needs. Client-Architect agreements presume that the client will furnish the program. Involvement of the Architect, in writing the program will be a service not covered in the traditional agreement for Design and Construction Administration. However, many clients employ the Architect to assist them in preparing a functional program. The project will also be affected by the mortgage lender; public officials involved in health, welfare and safety; future tenants, and, increasingly, the people who will work in the built environment. Their input at the programming stage is essential to maintain an orderly and productive design process.

Required Intern Activities include the following:

- Participate in conferences with clients regarding programming, periodic reviews and formal
 presentations and assist in preparing minutes or reports for future reference.
- Assist with presentations at zoning and variance hearings, and at meetings with the clients and consultants of these projects.
- Assist in preparing the summary and evaluation of data and requirements obtained from all sources.
- · Research current literature pertaining to architectural programming.

2. Site Analysis

Site analysis includes land planning, urban design and aspects of environmental evaluation. Land planning and urban design are concerned with relationships to surrounding areas and involve consideration of the physical, economic and social impact of proposed land use on the environment, ecology, traffic and population patterns. Governmental agencies frequently require documentation prepared by specialist consultants on the results that construction will have on the site and on the surrounding lands (i.e. environmental impact studies). Decisions relating to site analysis must involve the selection, organization and evaluation of pertinent data that will lead to a resolution of the client's program while conforming to legal requirements.

Required Intern Activities include the following:

- Assist in analyzing several sites to assess the feasibility of their use for a proposed project.
- Help analyze the feasibility of using a specific site for a project. Assist in the analysis of specific land use and location for a project. Assist in the formulation of the most appropriate land use strategy to achieve a desired environmental impact.
- Research site restrictions such as zoning, easemonts, utilities, etc. Participate in public hearings about land use issues and prepare reports for future reference.

3. Schematic Design

From the client-approved program and budget (mutually accepted), the Architect develops alternative solutions to satisfy the program, massing, site location and orientation, response to environmental factors regulatory and aesthetic requirements. The preferred scheme(s) is presented to the client for approval.

Required Intern Activities include the following:

- Participate in the development and preparation of preliminary design concepts to determine the spatial relationships that best satisfy the client's program.
- · Participate in the development and coordination of program requirements with consultants.
- · Assist in the preparation of presentation drawings and models.
- · Assist in the analysis and selection of building and engineering systems.
- Participate in design review and approval meetings with clients, user groups, authorities having jurisdiction, community.

4. Engineering Systems Coordination (may occur in multiple phases of a project)

The Architect is usually responsible for the selection, design and coordination of all building systems, including the engineering systems. The emphasis of this experience requirement is to develop an understanding, under the direct supervision and control of the Architect, of the integrated engineered systems normally designed by consultants and provided by product suppliers, manufacturers and fabricators. These traditionally have included structural, mechanical and electrical systems as well as other technical innovations and special requirements, such as telecommunications and computer applications.

Architects must know how engineering systems work, including system benefits and limitations, availability, cost and the space requirements necessary to provide the basis for system design, selection and integration. This knowledge also provides the vital communication links necessary for appropriate interaction with engineering consultants and product suppliers.

Required Intern Activities include the following:

- Become familiar with construction methods and performance of different building and engineering systems.
- Understand safety requirements and the selection process for building and engineering systems.
- Assist in research, analysis and selection of building and engineering systems during the schematic design and development phases.
- Help coordinate engineering systems documents provided by consultants into the construction documents produced by the Architect.
- Review consultants' drawings for conceptual understanding of systems, space requirements and
 possible conflicts or interference of structure, duct work, plumbing lines, electrical fixtures, etc.
- Assist in reviewing shop drawings, evaluating samples and maintaining records.
- Visit job site and observe installation and integration of engineering systems, construction details and space requirements.
- Attend systems start up, operation and maintenance meetings required for acceptance and use by the client.
- Obtain and study manufacturers' literature for engineering systems and components.
- Become familiar with relevant codes and regulatory standards applicable to various building and engineering systems.
- Check maintenance manuals and warranties submitted by contractors for conformance with contract documents.

5. Building Cost Analysis (may occur in multiple phases of a project)

An important responsibility of the Architect is to evaluate the estimated construction cost. Reasonable estimates are crucial to the client. They influence decisions involving basic design, selection of building products and systems and construction scheduling. Long-term maintenance, as well as tax impact of material

and system selection (value engineering), are additional factors that bear on development of the project. For their own preliminary analysis, most Architects use computations based on area and/or volume. Estimates of construction cost provided later in the design process are frequently made on the basis of labour and material requirements (quantity surveys), a method that requires a more specialized knowledge of construction costs.

Required Intern Activities include the following:

- · Calculate the areas and volumes of a project and its characteristic components.
- Make a simplified quantity takeoff of selected materials and prepare comparative cost analysis.
- · Assist in the preparation of cost estimates of each stage of a project.
- Review various references and texts utilized in cost estimating.
- Assist in the preparation of cost analyses for current projects, using a variety of indices.
- Conduct a survey of current costs per square or cubic metre of various types of projects, using local cost data.

6. Code Research (may occur in multiple phases of a project)

Building inspectors as well as officials in zoning, environmental and other agencies relating to the health, welfare and safety of the public, oversee the enforcement of federal, provincial and local regulations related to building construction. The codes promulgated by these various agencies have a direct bearing on the total design process and thorough knowledge of all requirements is essential to the satisfactory completion of any project.

Required Intern Activities include the following:

- * Assist in searching and documenting codes, regulations, etc. for two or more specific projects.
- Study procedures necessary to obtain relief or variances from particular requirements as they relate to a project.
- Calculate certain variables (i.e. numbers and size of exits, stair dimensions, public toilet rooms, ramps)
 in satisfaction of code requirements.
- Determine a project's allowable land coverage as well as maximum areas in compliance with zoning and any other related ordinances.

7. Design Development

Based on the client-approved schematic design and estimate of construction cost, the Architect fixes and details, for the client's further approval, the size and character of the entire project, including selection of materials and building and engineering systems.

- Participate in the preparation of detailed design development drawings from schematic design documents.
- Assist in developing various schedules and outline specifications for materials, finishes, fixed
 equipment, fixtures, and updates to project schedule.
- Assist in developing various schedules and outline specifications for materials, finishes, fixed equipment, fixtures and updating construction cost, (Record under Building Cost Analysis)
- Help coordinate building and engineering systems proposed for the project. (Record under Engineering Systems Coordination)
- Participate in design review and approval meetings with clients, user groups, authorities having jurisdiction, community, etc.

8. Construction Documents (Not Including Specifications and Material Research)

The working drawings phases of construction documents describe in graphic form, all of the essentials of the work to be done: location, size, arrangement and details of the project. Since the successful and timely execution of these documents can be equated closely with an office's financial success, Architects constantly search for more efficient ways to produce construction documents. Regardless of the method of preparation, it is extremely important that the documents be accurate, consistent, complete and understandable. This requires thorough quality control including constant review and cross-checking of all documents. In addition, effective coordination of consultants' drawings is essential to avoid conflicts and interference in the construction of the Architect's designs and documents the integrated result.

Required Intern Activities include the following:

- Work in the preparation of detail drawings, developing technical skills in drafting accuracy, completeness, clarity and understanding by others.
- Assist in the coordination of all documents produced by the Architect and the consultants.
- Assist in the coordination of all documents produced by the engineering consultants. (Record under Engineering Systems Coordination)
- Develop a knowledge of professional responsibilities and liabilities arising from the issuance of construction documents. Participate in the mechanics of assembling the finished construction documents.
- · Assist the job captain (or equivalent) in routine administrative/control tasks.

9. Specifications and Materials Research (may occur in multiple phases of a project)

Well-grounded knowledge of specification-writing principles and procedures is essential to the preparation of sound, enforceable specifications. Unless these skills are properly developed, expert knowledge of materials, contracts and construction procedures cannot be communicated successfully. A fundamental principle of specification writing requires the Architect to understand the relationship between drawings and specifications, and to be able to communicate in a logical, orderly sequence, the requirements of the construction process. Many factors must be considered in the selection and evaluation of material or products to be used in a project: appropriateness, durability, aesthetic quality, initial cost, maintenance, etc. To avoid future problems, it is extremely important that the Architect recognize the function of each item to be specified. The Architect must carefully assess new materials as well as new or unusual applications of familiar items, regardless of manufacturer representations, to be certain no hidden deficiencies exist that might create problems for the client and expose the Architect to liability.

- Review construction specifications' organization, purpose and format, and assist in writing specifications.
- Review and analyze bidding forms, lien provisions, supplementary and special conditions and obtain the client's insurance and bonding requirements.
- Research and evaluate data for products to be specified, including information regarding availability, cost, code acceptability and manufacturers' reliability. Attend sales presentations in connection with this research.
- Research industry standards and guidelines for specific classes of products (e.g. curtain walls, aluminum windows) as they affect various manufacturers' items being considered for acceptability on a project.
- Research construction techniques and systems and understand workmanship standards such as pouredin-place concrete, masonry construction.
- Evaluate the potential for using master specifications in a project specification, including procedures
 needed to adapt individual sections for this use.

10. Document Checking and Coordination (does occur in multiple phases of a project)

Close coordination between drawings and specifications is required when preparing construction documents. The work of each consultant must be reviewed regularly and checked against the architectural drawings as well as the drawings of other consultants to eliminate conflicts. Before final release for construction purposes, the drawings must be checked and cross-checked for accuracy and compatibility.

Note: Review construction contracts for compatibility with the client-architect agreement as it relates to the role of the Architect and consultants during construction,

Required Intern Activities include the following:

- Assist in cross-checking products and materials called for in the specifications for consistency with corresponding terminology and descriptions on the working drawings.
- Check drawings prepared by others for relevance and accuracy of dimensions, notes, abbreviations and indications.
- Assist in developing a schedule of lead time required for proper coordination with other disciplines.
- Check consultants' drawings with architectural drawings and other consultants' drawings for possible conflicts.
- Check engineering consultants' drawings with architectural drawings for possible conflicts and interference of plumbing lines, duct work, electrical fixtures, etc.(Record under Engineering Systems Coordination)
- * Assist in the final project review for compliance with applicable codes, regulations, etc.

Category B: Construction Administration

11. Bidding and Contract Negotiation

The Architect assists in establishing and administering bidding procedures, issuing addenda, evaluating proposed substitutions, reviewing the qualifications of bidders, analyzing bids or negotiated proposals and replying to the client.

The construction contract and related documents are the formal instruments that bind the major parties together in the construction phase. They detail the desired product and the services to be provided in its construction, as well as the consideration to be paid for the product and the services under particular terms and conditions,

- Carefully review the bidding/award stages of previous projects. Develop an understanding of problems encountered and how they were resolved.
- Assist in the pre-qualification of bidders.
- · Assist in the receipt, analysis and evaluation of bids, including any alternative, discounted or unit prices.
- . Learn what information and submittals are required prior to issuance of notice to proceed.
- Assist in evaluating product considerations in preparing addenda.
- Meet with contractors and material suppliers to better understand problems they encounter with bid packages and construction contract documents.

Assist in the preparation and negotiation of construction contracts and become familiar with the conditions
of the contract for construction in order to identify the roles of the Architect, contractor, owner, bonding
company and insurer in the administration of the construction phase.

12. Construction Phase - Office

During the construction phase there are many related tasks that do not directly involve field observations: processing contractors' applications for payment, preparing change orders, reviewing shop drawings and evaluating samples, adjudicating disputes, etc. The Architect's handling of these matters will usually have a direct impact on the smooth functioning of the work in the field. For example, prompt processing of the contractor's application for payment, including review of any substantiating data that may be required by the contract documents, helps the contractor, and Architect maintain an even flow of funds and avoid delays and charges. Items such as shop drawings, samples and test reports submitted for the Architect's review must be acted upon promptly to expedite the construction process. Changes in the work that may affect the time of construction or modify the cost are accomplished by change orders. Interpretations necessary for the proper execution of work must be promptly given in writing even when no change order is required.

Required Intern Activities include the following:

- · Assist in processing applications for payment and preparing certificates for payment.
- Assist in reviewing shop drawings, evaluating samples submitted and maintaining records.
- Assist in interpreting documents and preparing supplemental instructions and requests for information.
- · Assist in evaluating requests for changes and preparing change orders.
- Participate in resolution of disputes and interpretation of conflicts relating to the contract documents.
- Become familiar with the legal responsibilities of the clients, contractors and Architects.
- Participate in the review of record documents at project completion.

13. Construction Phase - Site

In administering the construction contract, the Architect's function is to determine if the contractor's work generally conforms to the requirements of the contract documents. To evaluate the quality of material and workmanship, the Architect must be thoroughly familiar with all of the provisions of the construction contract. Reports on the stage of completion of scheduled activities are collected and compared to the overall project schedule at job site meetings. These meetings facilitate communication between the contract parties and produce a detailed progress record. The Architect must determine through observation the date of substantial completion and receive all data, warranties and releases required by the contract documents prior to final review and final payment. In addition to these construction-related responsibilities, the Architect interprets contract documents when disagreements occur and judges the dispute impartially, even when the owner is involved. Dissatisfaction with the Architect's decision can lead to arbitration or litigation.

- Visit the job site and participate in observation of the work in place and material stored, and prepare field reports of such reviews. Review and analyze construction time schedules. Understand the various network methods (e.g. critical path method) potentially available to the contractor.
- By reviewing contract documents and participating in professional development programs, develop an
 awareness of the contractual obligations related to the observation of construction.

- Attend job-site construction meetings and assist in recording and documenting all actions taken and agreed to at such meetings.
- Participate in the substantial completion review and assist in the deficiency list verification.
- Participate in the final acceptance review with the client and other involved parties.

Category C: Management

14. Project Management

The economic and professional health of an architectural practice depends on an orderly, trackable method of project execution. A clearly defined project work plan, the key to the efficient management of project tasks, requires participation and input from team members, consultants, client representatives and other key decision-makers (financial experts, developers, lawyers and contractors). The project manager defines consensus goals, and coordinates tasks and scheduling. Team building depends on clear goals and good communication, with particular attention to decisions that influence the work of multiple team members.

A project file initiated and maintained by the project manager is the comprehensive record of the project's life and a useful resource for future endeavours and against claims. The work plan must be congruent with all project-related contractual agreements (which are normally maintained in the project file). Scheduled quality control reviews are identified in the work plan; the project manager may request interim reviews in advance of established submittal dates. It is the project manager's responsibility to measure actual schedule/budget progress against the work plan, assess discrepancies and take the corrective actions necessary to maintain project control. The project manager also maintains design quality during bidding, contract negotiation and construction phases through administration of the project file, oversees the architectural practice's construction representative and monitors scheduled on-site quality reviews. Finally, the project manager closes out project records and agreements and sets up future post-occupancy evaluation procedures.

Required Intern Activities include the following: (for a specific project following award of the project to the Architect)


- Review the architectural practice's project management manual or all relevant forms, checklists and other practice aids if a manual does not exist.
- Understand the procedure for assignment of project management responsibilities and the project manager's role in the acquisition process.
- Participate in the development of a project work plan including identifying goals, client requirements, responsibilities, a first-cut schedule and the project record.
- Royiew a work plan against all project-related contractual agreements.
- Become familiar with team management including role assignments, team communication methods and frequency and maintaining the project file.
- Review design documentation standards and understand expected levels of documentation at each phase of the project.
- Attend quality reviews at project development milestones identified in the work plan.
- Assist in preparing project status assessments including schedule and scope variances and actions required to maintain project budget control.
- Review the project management file for close-out activities such as contractual fulfillments, final fee for services, invoicing and modifications (e.g. change orders).
- Attend post-occupancy evaluation trips to completed project sites.

15. Office Management

Although architecture is a creative profession, current techniques of practice and the need for professional sustainability require that the architectural practice also operate as a successful business enterprise. Steady income must be generated and expenses carefully budgeted and monitored so that economic stability can be maintained. Accurate records must be kept for tax purposes and for use in future work. Established office requirements and regulations are essential to maintaining a smooth operation; office practice manuals are a typical tool for dissemination of this information. Profitable use of office personnel requires budgeting time and adhering to schedules. The Architect's relationship to the client is established by contractual agreement. A contract establishes the duties and obligations of the parties. In order for a contract to be enforceable, there must be mutual agreement between competent parties, an acceptable monetary consideration, and it must be for lawful purpose and accomplishable within an estimated time frame.

Effective public relations plays an essential role in the creation of the Architect's image. This is important in retaining existing clients, bringing new clients and work into the architectural practice as well as in attracting superior people for the professional staff. The Architect must participate in marketing activities if the practice is to succeed. On the other hand, the Architect's marketing activities (unlike those of merchants, manufacturers and others in commerce) may be subject to certain professional constraints. The Architect must learn marketing techniques that are effective while practising within the rules of professional conduct in his/her jurisdiction.

- Review the process of internal accounting and cost control systems for operation of the architectural practice. Participate in allocation of time to all elements involved in a total project from preliminary design through construction.
- Review professional service contracts for their structure, content, determination of responsibility and enforcement procedures.
- · Review the compensation structure as related to types of services rendered by the architectural practice.
- · Review current contractual relationships with consultants.
- Research legal obligations, limitations and liabilities of professional service contracts.
- Review the architectural practice's professional liability insurance policy and develop an awareness of
 potential practices and procedures that are not covered by the policy.
- Assist in developing programs to publicize the architectural practice's professional services and its expertise.
- Participate in the architectural practice's program for securing commissions for professional services through assisting in market research, prospect list preparation and information-gathering activities.
- Assist in developing the architectural practice's brochures and advertising as elements of promotion.
- · Assist or accompany principals or marketing staff carrying out business development.
- Participate in client request for proposals (RFPs) and presentation to prospective clients and formal selection interviews.
- · Participate in the architectural practice's internal budgeting (profit planning) process.



TO BE PROVIDED BY YOUR CALA JURISDICTION

Appendix C
Instructions for Completion of the
Canadian Experience Record Book (CERB)

Appendix C

Instructions for Completion of the Canadian Experience Record Book (CERB)


The IAP anticipates that Interns gain hands-on experience throughout all phases of architectural services from Design through Construction Administration. The prescribed work experience hours in the CERB therefore cover the range of architectural activities/services expected of a practitioner. The Intern must gain the minimum number of hours of supervised/mentored work experience and record/submit them periodically, every 900–1000 hours (approximately every six months, and within 8 weeks of the last entry) to the CALA jurisdiction in which she/he is enrolled/registered as an Intern.

The CALA jurisdiction will review the Intern's submission to ensure the nature as well as the extent of experience gained. In order that this can be accomplished, it is the responsibility of the Intern to clearly explain his/her specific role for each project.

In addition to experience gained in the Architect's office or other eligible architectural employment situation, the IAP expects that Interns gain on-site experience of the construction of buildings, particularly building enclosures, fire separations, exiting, etc. This experience can only be gained through on-site presence during construction. (Refer to Appendix A)

The absence of clear and comprehensive information in regard to experience gained may delay the review of experience if the reviewers are unable to determine whether the Intern is satisfying the required scope of requirements of the IAP. Accordingly, Interns are to:

- n) Provide all requested information on the cover page of the CERB. This document is available in an electronic spreadsheet format on your CALA jurisdiction's Website. (CALA jurisdictions may develop electronic means of submission in the future. The rules and procedures for such submission will be forwarded to Interns in due course.)
- b) If manually prepared, record the experience neatly in ink. Any alterations, changes, white-outs, etc. made to the CERB, must be initialed by the Supervising Architect. Any separate pages must be initialed by the Supervising Architect.
- c) If electronically prepared, print a bard copy of the CERB section, and have each page initialed by Supervising Architect.
- d) The method of recording time shall be in hours with no reference to a maximum number of hours per day for a total of 3720 hours.
- e) Use the Summary of Projects (1-10) on the CERB for the ten most significant projects on which you have worked in this period. For additional projects add new sheets for projects and change the numbers to 11, 12, 13...to more accurately describe your experience.
- f) Project Type is defined as new construction, additions, renovation, etc.
- g) Occupancy is defined as assembly, institutional, industrial, residential and commercial.



Appendix D

CALA Jurisdictions and National Architectural Organizations

CALA Jurisdictions

Architectural Institute of British Columbia (AIBC)

#100 440 Cambie Street

Vancouver, British Columbia V6B 2N5

Tel: 604,683,8588
Fax: 604,683,8568

Email: info@aibc.ca www.aibc.ca

Alberta Association of Architects (AAA)

Duggan House

10515 Saskatchewan Drive

Edmonton, Alberta T6E 4S I

Tel: 780.432.0224

Fax: 780.439.1431

Email: intern@ana.ab.ca www.asa.ab.ca

Northwest Territories Association of Architects

(NWTAA)

P.O. Box 1394

Yellowknife, Northwest Territories X1A 2P1

Tei: 867.766.4216

Fax: 867.873,3654

Email: nwtaa@yk.com www.nwtaa.ca

Saskatchewan Association of Architects (SAA)

642 Broadway Avenue, Suite 200

Saskatoon, Saskatchewan S7N 1A9

Tel: 306.242.0733

Fax: 306.664.2598

Email: memberservices@saskarchitects.com

www.saskarchitects.com

Manitoba Association of Architects (MAA)

137 Bannatyne Avenue, 2nd Floor

Winnipeg, Manitoba R3B 0R3

Tel: 204,925,4620

Fax: 204,925,4624

Email: info@mbarchitects.org www.mbarchitects.org

Ontario Association of Architects (OAA)

111 Moatfield Drive

Toronto, Ontario M3B 3L6

Tel: 416.449.6898

Fax: 416.449.5756

Email: oaamail@oaa.on.ca www.oaa.on.ca

Ordre des architectes du Québec (OAQ)

1825 boulevard René Levésque Ouest

Montréal, Québec H3H 1R4

Tel: 514.937.6168

Fax: 514.933.0242

Email: info@oaq.com www.oaq.com

Architects' Association of New Brunswick/Association des

architectes du Nouveau-Brunswick (AANB)

P.O. Box 5093

Sussex, New Brunswick E4E 5L2

Tel: 506.433.5811

Fax: 506.432.1122

Email: inquiries@aanb.org www.aanb.org

Nova Scotia Association of Architects (NSAA)

1359 Barrington Street

Halifax, Nova Scotia B3J 1Y9

Tel: 902.423.7607

Fax: 902.425.7024

Email: info@nsaa.ns.ca www.nsaa.ns.ca

Architects Association of Prince Edward Island (AAPEI)

P.O.Box 1766

Charlottetown, Prince Edward Island ClA 7N4

Tel: 902,566,3699

Fax: 902.566.9214

Email: info@aapei.com www.aapei.com

Architects Licensing Board of Newfoundland & Labrador (ALBNL)

P.O. Box 1766

St. John's, Newfoundland & Labrador A1C 5V5

Tel: 709.726.8550

Fax: 709.726.1549

Email: nlaa@newfoundlandarchitects.com

www.albnl.com

National Architectural Organizations

Canadian Architectural Certification Board (CACB)

710 - 1 Nicholas Street Ottawa, Ontario K1N 7B7

Tel: 613.241.8399
Fax: 613.241.7991

Email: info@cacb.ca www.cacb.ca

Architecture Canada | Royal Architectural Institute of Canada (RAIC)


Suite 330 - 55 Murray Street Ottawa, Ontario KIN 5M3

Tel: 613,241,3600 Fax: 613,241,5750

Email: info@raic.org www.raic.org

Canadian Architectural Licensing Authorities (CALA)

An assembly of all the provincial/territorial architectural regulators in Canada



Appendix E Sample Forms and Letters

CANADIAN EXPERIENCE RECORD BOOK: Periodic Assessment Form (To be completed and approved by the Regulator with every logbook submission.)


Surn	ame	***			Fire	t Name			Middl	e Name(s)
-		ı		·						- Hama(a)
⊭xp Pert	erlence od	From								•
. 01,		То	,							
			day	month	year					
Com	nents						· · · · · · · · · · · · · · · · · · ·			
~ _									<u></u>	
	ewed				· 	Dat	.e:			
-	· · · · · · · · · · · · · · · · · · ·									···
	•									4
Su	mmary of Revi	wed E	Experie	nce				•		
				Tota						
	_			_Hour	_		rs This Period	Hours To		Hours
	" .			Requi	red	E	xperience	Experie	100	Remaining
Α	Design / Construct	ion Doci	uments	2800						
1	Programming			80		-		-	· [
2	Site Analysis			80						
3	Schematic Design			120						
4	Engineering System	s Coordi	nation*	120			· · ·			
5	Building Cost Analys			80			,	·		
6	Code Research*	- iu		120		-			-	
7	Design Developmen	nt .		320		-	i			
8	Construction Docum			1080				<u> </u>	\dashv	
9	Specifications & Ma		esearch*	120		-		<u> </u>		
10	Document Checking					-				
	SUBTOTAL	,,	, 4,11104,1011	2200	·		:			
* M	ay occur in multiple pl	nases of	a project	,,,	·	<u> </u>	· .			
This	ay occur in multiple pl subtotal includes the 22	200 minim	um hours re	quired plus 6	00 addillon	ial hours t	hat must be earn	ed in any of the	experience	e areas 1-10.
В	Construction Adm	Inistratio	n	560						
11	Bidding & Contract		nin	80						
12	Construction Phase	~ Office		120	••••					
13	Construction Phase	- Site		120		. [
	SUBTOTAL			320	,		•			
This	subtotal includes the 33	20 minimu	m hours req	uired plus 24	0 additions	l hours th	at must be eame	d in any of the e	xperience	areas 11-13.
С	Management		` *	280			•			
14	Project Managemer	nt		120		["				
15	Office Management			80	\neg	<u> </u> -				
	SUBTOTAL			200			-			
This	subtotal includes the 20	00 minimu	m hours red			hours tha	it must be earned	in any of the ex	Derience :	areas 14-15.
	maining 80 hours may							-	,	• • • •
	te: Total Required hours		•	-		quired ho	urs. Regulators m	nay roquire addi	ilonal expe	erience.
						(-	 1			
	TOTAL			3720)					

Confirmation of Employment

Dear Sir or Madam:	•				
Employment Confirma	ution_				,
Intern's Name in Full:					
Practice Name: _	PALISHWI VALUE	<u> </u>	·		
Practice Address: _				•	
Street address: _		···· i-i-i-i-i-i-i-i-i-i-i-i-i-i-i-i-i-i			
		· · · · · · · · · · · · · · · · · · ·			_
, —	•				
•					
riovince	•	\	1 Oakta Cotto,		
I confirm that the ab Architectural Employment pre-registration architect	t Situation and tha	t this entity	shall endeavour	r to provide t	the required
Name of Supervising Arc (Please print)	hitect				
Signature			ga _{rg} -1-14,600 8 c tal-1-1-1-1 ₁₋₁₁ ,		
Date	·		-		

Confirmation of Mentor

	•	,		•	
Dear Sir or Madam:					
Mentor's Confirmation		·• · ·			· · · · · · · · · · · · · · · · · · ·
Intern's Name in Full:	•				
I am pleased to act as registration architectural professional advisor condu and generally assisting the with the Internship in Architectural	icting revi Intern i	ews and as n breparin	sessments of	the architec	tural experience
**	· · · · · · · · · · · · · · · · · · ·	·	<u> </u>	-	•
Name of Mentor (Please print)					•
(1 rease print)			· · · · ·		
Signature			,	-	
Date				→	



Appendix F CERBFORM

Canadian Experience Record Book: Experience Summary Form Intern Identification Steps to Follow Carefully read all instructions ⊺ Middle Name(s) The Experience Summary Sumame Form is to be submitted for each 900 to 1000 hours of, work experience or for each Suite No. No. and Street change of employment. Complete this form either. by printing neatly in ink or electronically Province/State/Territory Ensure that all pages of the form are initialled by your Postal/Zip Code Bus. ∏el. Supervising Architect. Ensure that changes or Employer Identification whileouts are initialled by your Supervising Architect Ensure that all additional pages annexed to this form Name of Practice. are also signed by your Supervising Architect Ensure that all Declarations are signed and dated. Submit a hard copy o the form bearing original signatures to your CALA jurisdiction for review. Retain a copy of this form for Nature of Employer's Activities Position Experience Supervisor Mentor Identification Sumame: Bus, Tel. Name of Practice DAY MONTH YEAR Provincial Association Use Only Experience Period From Received: Ву Date: Reviewed: Full Time Experience Click on appropriate box By: Part Time Experience Click on appropriate box Date:

Role of Intern: The Intern must identify their specific activities for each project identified on page 4 Summary of Project(s), (Submit additional pages, if required).
是一个一个一个一个一个一个一个一个一个一个一个一个一个一个一个一个一个一个一个

la Hi llon <u>Bullio Brader</u> a e de 1900 esc. de 2003, 30,3 6,286,4		2			4) - 5 - 1 - 1 - 2	6 .	7.	8 -0 -0 -2014: 2 -15	9	9 10 1 4 2 Hr	TOTALS
Programming Site Analysis				Pade (1) Posta (2) Carros or (1)		Jak.					0.00
Sohematic Design								<u>egybel</u> Hālun	可需用等 Lateria		0.00
Engineering System Coordination		galia Galia	光线线线 Tabigusk		Militar Kanasa						0.00
Building Cost Analysis		2 2 2 2 2 2 2 2 2 2 2 2 2 2 2 2 2 2 2		######################################							0.00
Code Research			THE STATE	girareti Girareti					n in Green Littlige the	erite (f.) ú ligyverite	0.00
Design Development				ali saith Aichte		autors. Autoci	The shirt		15415 1		0,00
Construction Documents		referan							An City		0.00
Specifications and Material Research		A Selent Selection Selection				Andrik Andrik					0.00
0. Document Checking and											0.00
oordination Subtotal	0.00	0.00.	0.00	√0.00 r	0.00	·0.00	0.00	0.00	0.00	0,00	0.00
2 Construction Phase Office 3 Construction Phase Site Subtotal	0.00	0.00	0.00	-0.00	0,00	0.00	0.00	0.00	0.00	0.90	0.00
			4. 1. 12 13 13 13 1	dist.	kis fut						
Management		731 2	1			6		8	9 7	10 1	OTALS
4. Project Management		2 1	3	4	6	6		18	9	10 17	0.00
4. Project Management 5. Office Management	0.60	2.0.00	3	4 0.00	0,00	0.00	7 0.00	6	wyst cas	40 1 0.00	0.00
4 Project Management	0.60			4	80.06530 14.15-25 2.15-25					ineri Lagra	0.00 0.00
4. Project Management 6. Office Management Subtotal		0.00	0.60		0,00	0.00	0.00	0.00	0.00	0.00	0.00 0.00
4. Project Management 5. Office Management	0.00			0.00	80.06530 14.15-25 2.15-25					ineri Lagra	0.00 0.00 0.00

100 mg	
Summary of Projects (List the 10 most significant projects in this period) Project Type: New Construction: Additions. Renovations, etc Cocupandy: Assembly, Institutional, Industrial, Residential, Commercial.	
Project Name:	Project Type
Location	Gross Floor Area Budget
21 Project Name	Project Type Occupancy
Location 7	Gross Floor Area Budget No Fot Storeys
3 - Project Name	Project Type Occupancy
	Gross Electrica Budget No. of Storeys
4. Broject Name	Project Type
Location	Occupancy Gross Fleor Area Budget No. of Storeys
5. Project Name 5	Project Type
	Gross Floor Area Blodget No, of Storeys
6 Project Name:	Project Type Occupancy
Location: de la company de	Gröss Floor Area: Budget No. of Storays
7. Project Name	Project Type Occupancy
Location with the state of the	Gross Floor Area Blidget
8. Project Name : Signature de la companya de la co	No of Storeys Project Type
	Coupancy Gross Floor Area Budget
9 Project Name	Project Type
Location the Lawrence Lawrence and the Location the Location to the Location the Lawrence and the Location the Lawrence and the Location the Locatio	Goss Foor Area Budget
10. Project Name	Project Type
the Location is the second	Occupante) Gress Floor Area. Budget No. of Storeys
and the control of th	No. of Storeys

Comments and Declarations Comments by Employer	
1/ Comment on the level of responsibility and involvement requested of the Intern and relative to taken and performed by the Intern.	Vel
2 Comment on the overall attitude/philosophy/professional goals of the Intern as you perceive t	hem.
	,
3 Your recommendations for the next (6) months experience	
4 Comment on the extent to which the Intern has been exposed to the activities as outlined for	each
of the categories in which experience has been obtained.	
Supervising Architect Declaration I declare that the preceding information is an accurate summ the intern's architectural experience.	ary of
Name <i>(please print)</i> Signature Date	
Mentor Declaration I declare that I have met with the Intern in accordance with IAP.	
Name <i>(please print)</i> Signature Date	



CALIFORNIA ARCHITECTS BOARD

PUBLIC PROTECTION THROUGH EXAMINATION, LICENSURE, AND REGULATION 2420 DEL PASO ROAD, SUITE 105, SACRAMENTO, CA 95834 WWW.CAB.CA.GOV MAIN (916) 574-7220 FAX (916) 575-7283 CAB@DCA.CA.GOV

Edmund G. Brown Jr.

APPLICATION FOR ELIGIBILITY EVALUATION

For candidates seeking eligibility to take the
National Council of Architectural Registration Boards' (NCARB) Architect Registration Examination (ARE)

Fee: \$100 (Check or money order) non-refundable

Last Name:	Suffix: SSN	or ITIN:	NCARB Record Number:
First Name:	Middle Name:	\	
Address:		10	
	0	0,	
City:	State/Province	ZIP/Posta	l-Code:
Country:			
Home Phone:	Work Phone:		
Birthdate: Sex:	Other Known	Name(s):	
Before Answering, Read Page 3 (A) Have you ever submitted an application, a been determined by the submitted application.	ned ineligible for the	ARE in Californic	ı? —□-YES □-NO
(B) Have you previously been determined eligible to take the If yes, list the U.S. or Canadian jurisdiction:	e ARE?		——————————————————————————————————————
(C) Would you like your information (name and address) offering to provide education information regarding the		dividuals or orga	nizations ——YES —— NO
(D) Have you served as an active duty member of the U.S. If yes, you may qualify for expedited application pro (Certificate of Release or Discharge from Active Duty).	ocessing by providing	•	
(E) Have you ever had a registration denied, suspended, reagency in any state or country? If yes, explain the detail	_		
(F) Have you ever been convicted of a crime in any state, military court, or other country, which involved a plea plea of nolo contendere?		•	
19C 1 (rev. 3/2015)	WED ON NEXT PAGE		

APPLICATION FOR ELIGIBILITY EVALUATION

architecture. If \	you need additiona	l space, please use a	i separate sheet	ina attaen	:			
State/	Country	License Number	er Date Grant	ed Ex	piration Date	e Requirements for Licens		
Education								
(A) Have you comp	leted high school/	eccived a GED?					ES — — NO	
University or Name and L		Course of Study	Units Co Semester	npleted Quarter		oma-or Degree Teate Obtained	Date Completed	
·								
Experience			3		3	<u> </u>		
From (M/D/Y):	To (M/D/Y):	Employer	-Name and Addre	S:		Employer Licer	nsed as:	
Hours Per Week:	Total Worked (Y/M):		•		Contracto Engineer	ř	
Supervisor's Name:				0	O	Landscape	: Architect	
From (M/D/Y):	To (M/D/Y):	Employer	Employer Name and Astress			Employer Licensed as:		
Hours Per Week:	Total Worked (Y/M):				Contracto	F	
Supervisor's Name:		26				Landscape	- Architect	
From (M/D/Y):	To (M/D/Y):	Eir loyei	Err loyer Name and Address:			Employer Licensed as: Architect		
Hours Per Week:	Total Worked ((14):				Contracto Engineer	F	
Supervisor's Name:						Landscape Other:	Architect	
From (M/D/Y):	To (M/D/Y):	Employer	· Name and Addre	(S)		Employer Licer	used as:	
Hours Per Week:	Total Worked (Y/M):				Contracto Engineer	F	
Supervisor's Name:						☐_Landscape	e-Architect	
From (M/D/Y):	To (M/D/Y):	Employer	: Name and Addre	:S:		Employer Lices	rsed as:	
Hours-Per-Week:	Total Worked (Y/M):	4			Contracto Engineer	P	
Supervisor's Name:					Landscape	- Architect		

REVIEW AND SIGN ON NEXT PAGE

19C 1 (rev. 3/2015)

APPLICATION FOR ELIGIBILITY EVALUATION

Discipline/Conviction Questions E and F

Check yes, if you have been disciplined by a public agency or convicted of a crime.

"Conviction" includes a plea or verdict of guilty or a conviction following a plea of nolo contendere and any conviction that has been set aside or deferred pursuant to Penal Code sections 1000 or 1203.4, including infractions, misdemeanors, and felonies. You do not need to report a conviction of an infraction with a fine of less than \$1,000 unless the infraction involved alcohol or a controlled substance. You must, however, disclose any convictions in which you entered a plea or no contest and any convictions that were subsequently set aside or deferred pursuant to Penal Code sections 1000 or 1203.4. "License" includes permits, registrations, and certificates. "Discipline" includes, but is not limited to, suspension, revocation, voluntary surrender, probation, reprimand, or any other restriction on a license held by you.

Please explain details on a separate sheet of paper and attach. Indicate the date and place of arrest, name of court, court case number, code section violated, brief explanation of the offense, and the sentence imposed; or if applicable, indicate the date and nature of the disciplinary action, name and location of public agency, and the fine or sentence imposed. If convicted under another name, please indicate other name(s).

Check no, if you have not been disciplined by a public agency, and you have not been convicted of a crime.

Additional Information

Social Security Number (SSN) or Individual Tax Identification Number (ITEN) (Tisclosure of your SSN or ITIN is mandatory. Business and Professions Code sections 30 and 5550.5 and Public Law 94 445 (1908CA 405(e)(2)(C)) authorize collection of your SSN or ITIN. Your SSN or ITIN will be used exclusively for tax entering a purposes, for purposes of compliance with any judgment or order for family support in accordance with section 173 % of the Family Code, or for verification of licensure or examination status by a licensing or examination entity which utilities. In a good examination and where licensure is reciprocal with the requesting state. If you fail to disclose your SSN or ITIN for a gallitation will not be processed AND you will be reported to the Franchise Tax Board, which may assess a \$100 penalty against your states.

Reasonable Accommodations — If you are requesting reasonable accommodations pursuant to the Americans with Disabilities Act, please call or visit the Board's website, download parts and submit a completed Reasonable Accommodation Request for the Architect Registration Examination (ARE) form.

PRIOR TO SIGNING THIS APPLICATION, REVIEW ALI 1 declare under penalty of perjury under the laws of the State of Cal		RD USE ONLY
representations on this Application for Eligibility Evaluation (including		9 .:
correct, and contain no material omissions of fact to the best of my know	ledge and belief. FEE PAI	D;
	DAT	E:
	ID N	O.:
	- LICENSE N	Θ.+
Signature	Date ISSUE DAT	E:



Arnold Schwarzenegger. GOVERNOR

CALIFORNIA ARCHITECTS BOARD

PUBLIC PROTECTION THROUGH EXAMINATION, LICENSURE, AND REGULATION

TO THE EMPLOYER:

Please complete the employment information on the reverse side of this form verifying the applicant's employment under your direct supervision. If additional space is needed, please use another Employment Verification Form or a photocopy of a blank Employment Verification

Signature must be provided by the "Responsible Managing Officer" for California general building contractor corporations.

The Board requires that all Employment Verification Forms submitted for an applicant contain the original signature of the employer. Copies, rubber stamps, or other reproductions of the ecolo signature will not be accepted. In addition, forms containing strikeouts or corrections will not be accepted.

CALIFORNIA ARCHITECTS BOARD

2420 DEL PASO ROAD, SUITE 105 SACRAMENTO. CA 95834

916-574-7220 916-575-7283

cah@dca.ca.gov www.cab.ca.gov

EMPLOYMENT VERIFICATION FORM

APPLICANT MUST COMPLETE SECTIONS I and II ONLY

TYPE OR PRINT CLEARLY IN INK

 Applicant should complete information below. The address insert will be used to acknowledge receipt of this employment verification form in our office. 					
	Employment Peri	od			
•	Name of Employe	∍r			
Name	·				
Address City/State (Tity					
City/State/Zip	والمتحورة والمتحدود والمتحدود والمتحدود والمتحدود	[
II. Applicant is required to complete sections I and II that making or giving any false information in combe grounds for denial, suspension, or revocation of	of this form prior to nection with an appli f a license to practice	sending it to the employer. Please remember ication for examination and/or licensure may architecture.			
Name	Middle	ID# (If known)			
Known By Any Other Name					
Address	- DNORTH CHI				
CityState		Country			
Work Phone ()	Home Phone				
☐ CHECK BOX IF A	ABOVE IS A CHANGE O	OF ADDRESS			
 Filing Status - Please Check Appropriate Category	Only	0.0			
D WRITTEN EXAM D SUPPLEMENTAL EXAM		ITY D LICENS 19 SSED ALL EXAMS			
SECTION III TO BE COMPLETED BY EMPLOYER AI FORMS CONTAINING STRIKEOUTS OR CORRECTI	ND/OR SUPERVISO	R ONLY ACCE TO			
III. This will certify that to the best of my knowledge and as under my direct supervision performing architectural du		the following time period.			
Month/Day/Year Month/Day	=				
From To	" # AF A	Time Part-Time Hours/Week			
From To		Time □ Part-Time □ Hours/Week			
Name of Firm		Nork Phone ()			
AddressState	Żin	Country			
City State During the time period shown above, in profession					
Name					
Last First		Middle			
Licensed as (architect, civil or structural engineer, landso	State	of Registration			
(architect, civil or structural engineer, landso		1			
If applicant performed work in a state other than the		Į.			
project and the following information for that state	.				
From To	Full-1	rime □ Part-Time □ Hours/Week			
Hensed as market and State Control	en de les des des les en commences années de la proposition de la commence de la La commence de la commence de	State of Registration			
Licensed as (architect, civil or structural engineer, landso	cape architect, Califo	rnia general building contractor *)			
Individual License # Original D	ate Issued	Date Expires			
I certify under penalty of perjury under the law form is true and correct.	vs of the state of C	alifornia that the information on this			
		Current Date			
Original Signature (Please do not sign in black ink)	. •	Julion Date			
Print Name	(Martin Martin M	-			
Oco (646)29					



BUSINESS, CONSUMER SERVICES, AND HOUSING AGENCY • GAVIN NEWSOM, GOVERNOR DEPARTMENT OF CONSUMER AFFAIRS • CALIFORNIA ARCHITECTS BOARD 2420 Del Paso Road, Suite 105, Sacramento, CA 95834 P (916) 574-7220 | www.cab.ca.gov





EMPLOYMENT VERIFICATION FORM (EVF)

INSTRUCTIONS

Reciprocity Candidates

- A reciprocity candidate is defined as an individual licensed as an architect in another U.S. or foreign jurisdiction and seeking an architect license in California.
- Do not complete this form if you have requested transmittal of your NCARB* Certificate to California.
- U.S. architects with less than three years of licensure must have their NCARB Certificate transmitted to the Board as proof of Architect Experience Program (AXP) completion.
- Eight (8) full-time (at 40 hours per week)
 years of training (work) and educational
 experience is required for California
 Supplemental Examination (CSE) eligibility.
- All EVFs must contain the original signature of the employer. Copies, rubber stamps, or other reproductions of the signature will not be accepted. In addition, forms containing strikeouts or corrections will not be accepted.

Initial Licensure Candidates

- An initial licensure candidate is defined as an individual who is seeking their first license as an architect.
- Do not fill out this form if any of the following apply:
 - You earned a degree from an NAAB* program
 - Earned a degree from a CACB* program
 - Have an approved NAAB-EESA*
- All others must submit this form to document training (work) experience under the direct supervision of a licensed architect. Work experience not performed under the direct supervision of a licensed architect will not be considered for Architect Registration Examination (ARE) eligibility.
- Work experience submitted to NCARB for AXP credit cannot also be submitted to the Board for ARE eligibility.

PROJECT LIST REQUIREMENT—SUBMITTING WORK EXPERIENCE FOR YOURSELF

If you are submitting work experience for yourself as a licensed individual, you must include a project list. The project list must be presented in a table that includes all of the following:

- Name(s) and Address(es) of the Client(s)
- Type of Project(s)
- Construction Cost(s)

- Start Date of Project(s)
- Completion Date of Project(s)
- All Services Provided

LIMITS ON TRAINING EXPERIENCE

Verifiable experience from licensed foreign architects in a qualifying foreign country (as defined in Section 117(c)) may be granted training experience at 50% credit. A maximum of one year may be granted for work experience under a California general building contractor or certified California building official. A candidate will not receive more than two years total at 50% credit in any combination under a licensed/registered civil or structural engineer, licensed/registered landscape architect, California general building contractor, or certified California building official. (See 16 CCR Section 117).

REASONS FOR REJECTION OR ZERO CREDIT

If any of the following situations apply, the form will be rejected or granted zero credit:

- 1. Providing false information
- 2. Strikeouts or corrections
- 3. No original signature
- 4. Work performed under or as an:
 - independent contractor
 - · architect in a nonqualifying foreign country
 - unlicensed individual or nonqualifying licensed individual

COMPLETION AND SUBMISSION OF FORM

Note to Candidate: A candidate must complete Section 1 of this form prior to submission of it to their supervisor for completion. The original, completed form must be sent by mail to the California Architects Board's address, which is located at the top of page 1, please indicate Attn: Licensing Unit.

Note to Supervisors completing Section 2: This candidate is applying for authorization to take the ARE in California. In order to qualify, the applicant is required to provide proof of completion of required work experience in performing architectural duties (see Business and Professions Code (BPC) section 5500.1). Please provide below any work-related experience performing architectural duties that the applicant performed at your firm or business as specified below and sign as indicated below.

*ACRONYMS USED IN EVF INSTRUCTIONS AND FORM:

NCARB stands for the National Council of Architectural Registration Boards

NAAB stands for National Architectural Accrediting Board

CACB stands for Canadian Architectural Certification Board

NAAB-EESA stands for National Architectural Accrediting Board – Education Evaluation Services for Architects

CAB stands for the California Architects Board

EMPLOYMENT VERIFICATION FORM

SECTION 1—TO BE COMPLETED BY THE LICENSURE CANDIDATE

NCARB Record:	CAB (Candidate) ID:	Birthdate (Month/Day/Year):
		//
Last Name (Include suffix):	<u>First Name</u>	e: M.l.:
Telephone Number:	Email Addr	<u>ess:</u>
□ Check this box if the infor	mation below is a change of a	<u>address</u>
Address:		
City/Town:	State/Province:	Postal (Zip) Code:
Country (Leave Blank if U.S.A.):		
are needed to cover emplo Forms.		Section 1. If more than three entriesional Employment Verification
Employment Information The above-named individu	al in Section 1 performed arch	nitectural duties (see BPC section
	riod(s) and worked as indicate	
☐ an employee under my	direct supervision ☐ ar	n independent contractor
Start Date (Month/Day/Year):	End Date (Month/Day/Ye	ar): Average Hours Per Week:
☐ an employee under my		n independent contractor
Start Date (Month/Day/Year):	End Date (Month/Day/Ye	<u>ar):</u> Average Hours Per Week:
		independent contractor
☐ an employee under my		n independent contractor
Start Date (Month/Day/Year):	End Date (Month/Day/Ye	<u>Average Hours Per Week</u>
19C-12 (NEW 6/2024)	-SIGN ON THE REVERSE SIG	n=

<u>Licensee Supervisor's Informa</u>	ition					
I am licensed/registered as (incl	ude the jurisdiction	where you are licens	ed):			
☐ Architect in a U.S. Jurisdiction	<u>1</u>	□ Landscape Architect in a U.S. Jurisdiction				
☐ Architect in a Qualifying Fore	•	☐ Structural Engineer in a U.S. Jurisdiction				
California General Building Contractor		Jurisdiction (e.g., state) Where Licensed:				
☐ Civil Engineer in a U.S. Jurisdi	<u>ction</u>					
Issued Date (Month/Day/Year):	Expiration Date	I e (Month/Day/Year):	License Number:			
Last Name (Include suffix):		<u>First Name:</u>	<u>M.l.:</u>			
Name of Firm/Business:						
Address:						
City/Town:	State/Province:	Postal (Zip) Code:				
			<u> </u>			
Country (Leave Blank if U.S.A.):						
NOTE TO SUPERVISOR COMPLET	INC THIS FORM	DDIOD TO SIGNINA	C THIS EODM. DEVIEW ALL			
INFORMATION IN THE INSTRUCT			G IHIS FORIVI, REVIEW ALL			
I declare under penalty of per	-		California that all my			
representations on Section 2 o	<u>f this form are tr</u>	ue and correct.				
<u>Signature</u>			<u>Date</u>			



CALIFORNIA ARCHITECTS BOARD

PUBLIC PROTECTION THROUGH EXAMINATION, LICENSURE, AND REGULATION

2420 Del Paso Road, Suite 105, Sacramento, CA 95834

cab@dca,ca.gov

916-574-7220 T 916-575-7283 F

Test Application Form Architect Registration Examination

TYPE OR PRINT CLEARLY IN INK								
NAME: (LAST / FIRST / MIDDLE)			ID #:					
(LAST / FIRST / MIDDLE)		NCARB FILE #1:						
KNOWN BY ANY OTHER NAME: (INCLUDE N	MAIDEN NAME)		DAY/YEAR):/					
ADDRESS:	- 100 mm							
		OUN	TY CODE(See reverse)					
CITY:	STATE: ZII	CODE	COUNTRY: (See reverse)					
		S IS A CHANGE OF ADD						
WORK PHONE: ()		12 PHONE: ()	-					
SOCIAL SECURITY # 2:	<u> </u>	GENDERSEX: □	MALE FEMALE					
	eck for the \$100	Amount of Enclos strative cost of application Eligibility Review Fee.						
Make the check payab			BOARD.					
I certify under penalty of perjury under the information on this application is true and correct	laws of the State ot.	of California that the						
Signature:	***************************************	And All departments	FOR OFFICE HOP ONLY					
Date:			FOR OFFICE USE ONLY					
The Information requested on this application is req 5552 of the Business and Professions Code. All ite will be used to determine qualifications for license responsible for information maintenance.	quired under Sections oms are mandatory.	The Information provided	Receipt #					
¹ Please see instruction letter for more information.			Date					
² Disclosure of your <u>United States Security Naumber (SSN)</u> Business and Professions Code and Public Law 94-455 [42 U.S.C used exclusively for tax enforcement purposes, for purposes of craccordance with Family_Code Section 17520, or for verification examination entity which utilizes a national examination and where to disclose your secial security number <u>SSN</u> , you will be reported that the control of th	C.A. 405(c)(2)(C)]. Your se ompliance with any judgme on of licensure or examin e licensure is recionical with	cial security-number <u>SSN</u> will be nt or order for family support in atlon status by a licensing or the requesting state. If you fall	(OVED)					

(OVER)

penalty against you.

Have you ever had been disciplined by	a registration denie	d, suspended, any state or col	or revoked untry? If ye	or otherwises, explain d	etails below.	1	10	
Have you ever plea	aded guilty or been o	convicted by a	court of an o	offense?	☐ YES	Пи	0	
If yes, please expl oses section violated, a indicate other nam	ain- <u>provide</u> details b brief explanation of e.	elow. Indicate the offense, an	the date and the sente	d place of a nce impose	rrest, name of c d. If convicted	ourt, court under anoti	case number, ner name, plea	code
NOTE: CONVICT	IONS DISMISSED	UNDER SECTI	ON 1203,4	OF THE PE	ENAL CODE MI	JST BE SH	IOWN.	
b. Any offe c. Any inci-	ifractions for which nse which was adju dent that has been s 3 1000,5 and 1203,4	dicated in a juv sealed or dispos	enile court (sed under V	or under a y Velfare and	Institutions Coo	aw. de Section 7	781 or Penal C	Code
ADDITIONAL SPA					~2			
	Meet as well as the second of the							Ministration
ANAMARIA MARIA MAR					0,0			
				(
				S)			· · · · · · · · · · · · · · · · · · ·	·
Whether the the street of the								
			α)	_	,,,,,,,,,,,,,,,,,,,,,,,,,,,,,,,,,,,,,,	COMMITTEE TO THE	
	مرايب		V_		•	4		
		0						
COUNTY COL	E LIST:		كالمنافذ القراءة المجربات بعديد المجروبة والمستودي					
Glenn	1 Imperial 2 Inyo 3 Kern 4 Kings 5 Lake 6 Lassen 7 Los Angeles 8 Madera 9 Marin 10 Mariposa 11 Merced	16 Nap 17 Nev 18 Ora 19 Plac 20 Plur 21 Rive 22 Sac 23 San	no nterey na vada nge	25 26 27 28 29 30 31 32 33 33 34 35 36	San Francisco San Joaquin	38 39 40 41 42 43 44 44 45 46 47	Sonoma Stanislaus Sutter Fehama Frinity Fulare Fuolumne Yolo Yuba Out of State Out of Country	49 50 51 52 53 54 55 56 57 58 99